



AGRANA Beteiligungs-AG Roadshows in Europe

Raiffeisen CENTROBANK

3 - 7 March 2014





Introduction & Business Overview

Highlights Q1-3 2013 14

Financial Statements Q1-3 2013 14

Segment Overview

Outlook

At a glance AGRANA-products in daily life



- Sugar is sold
 - to consumers via the food trade (25%) and
 - to manufacturers: e.g. soft drinks industry, confectionery industry, fermentation industry, other food and beverage industries (75%).
- Starch.
 - AGRANA produces starch and special starch products
 - Starch is a complex carbohydrate which is insoluble in water. Starch is used in food processing e.g. as thickener and for technical purposes e.g. in the paper manufacturing process.
 - Bioethanol is part of our starch business.

Fruit.

- Fruit juice concentrates customers are fruit juice and beverage bottlers and fillers.
- Fruit preparations are special customized products for
 - the dairy industry,
 - the baked products industry,
 - the ice-cream industry.







INTRODUCTION BUSINESS OVERVIEW

HIGHLIGHTS Q1-3 2013 | 14 -

4 | Roadshows in Europe, 3 - 7 March 2014



Quick facts update

Today, AGRANA is ...

- The leading **sugar** manufacturer in Central, Eastern and Southeastern Europe
- Major manufacturer of customised starch products in Europe and leading producer of bioethanol in Austria and Hungary
- World market leader in the production of **fruit preparations**
- The largest manufacturer of fruit juice concentrates in Europe
- Close to 9,000 employees worldwide
- 55 production sites in 26 countries around the world

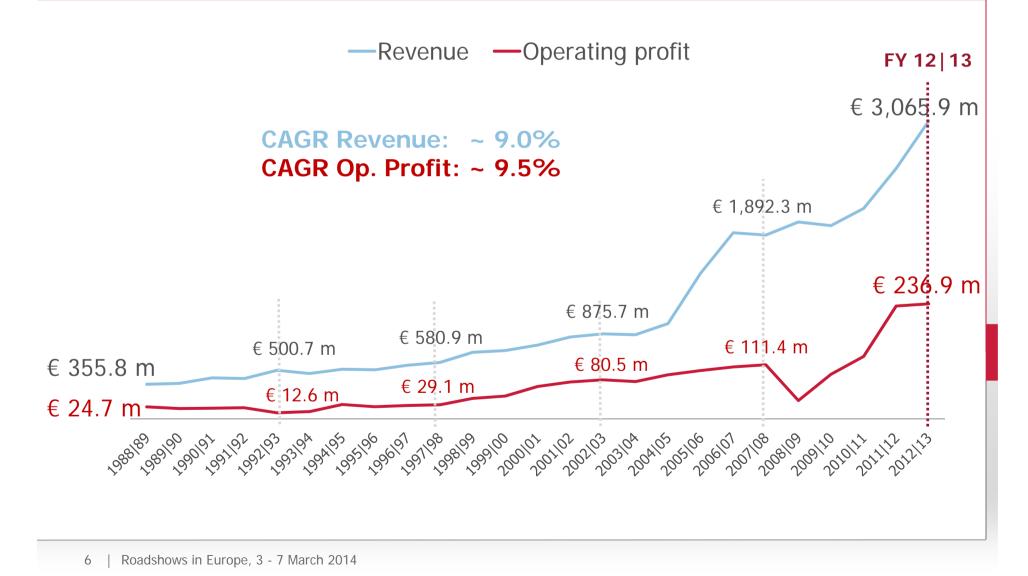






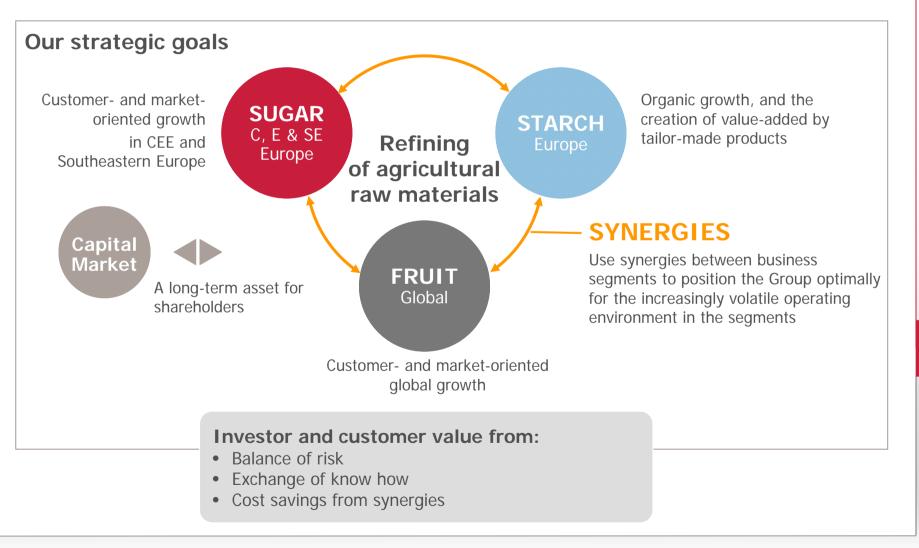
25 years AGRANA Solid economic growth







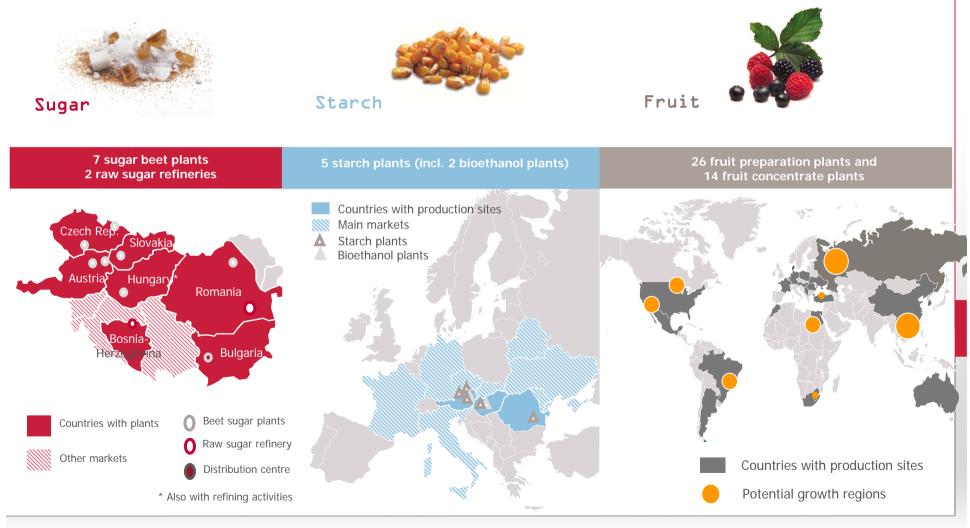
Growth by strategy



Int. production meets int. customers

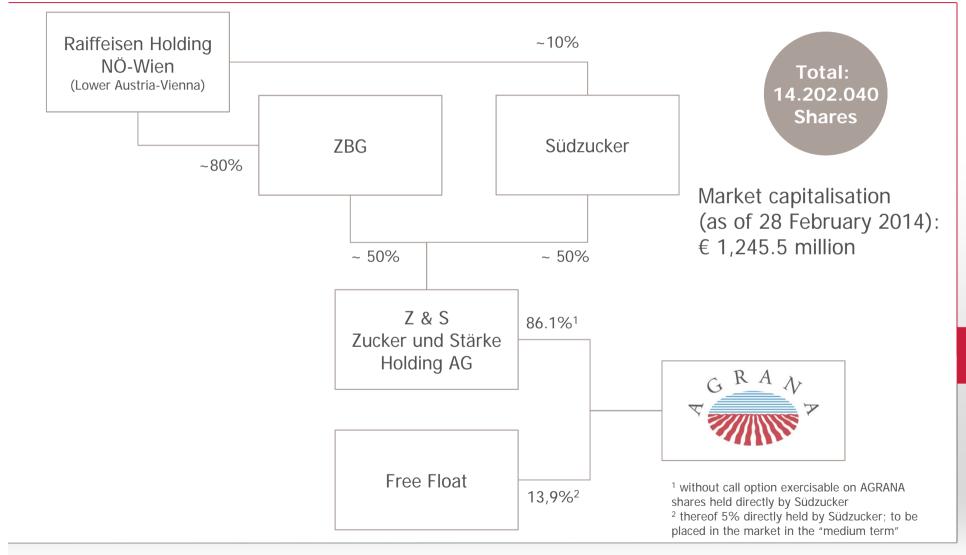


55 production sites worldwide





Shareholder structure



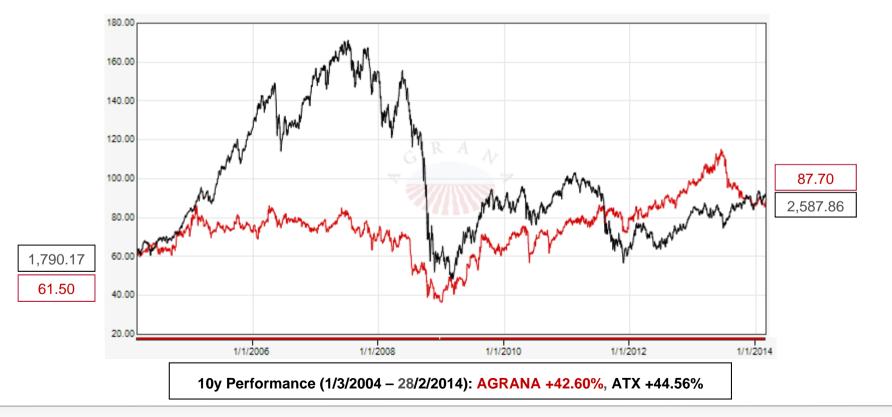


AGRANA share

Dividend yield: **3.5%**¹ P/E ratio: **9.6**¹ Market capitalisation: € **1,245.5**² m

AGRANA's share price remained on its long-term rising trend, for the **first time breaking** the € 100 mark in February 2013

 $^{\rm 1}$ as of 28 Feb 2013 $^{\rm 2}$ as of 28 Feb 2014





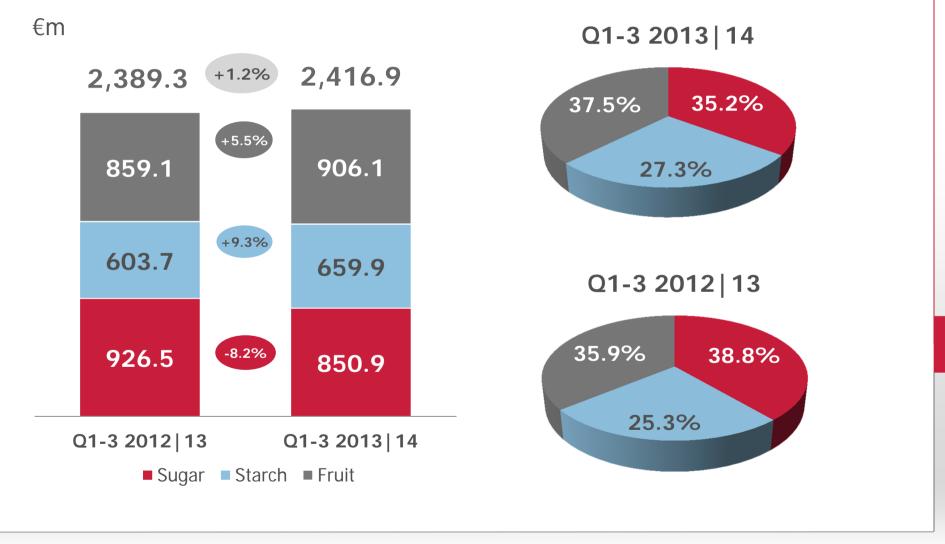
Highlights of Q1-3 2013 14 results

"Revenue slightly up. EBIT performance suffered from lower sales price levels in Sugar and Starch segments."

	Q1-3 2013 14	Q1-3 2012 13
Revenue	€ 2,416.9 million	€ 2,389.3 million
Operating profit	€ 158.6 million	€ 204.3 million
Operating margin	6.6%	8.6%
Profit	€ 102.6 million	€ 138.6 million
	30 Nov 2013	28 Feb 2013
Equity ratio	46.7%	47.0%
Gearing	37.0%	39.9%

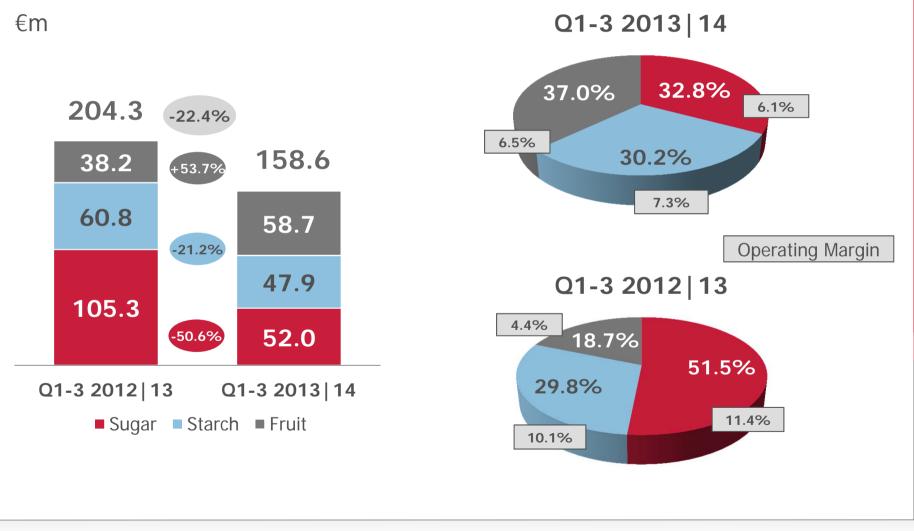
Revenue by segment Q1-3 2013|14





Operating profit by segment Q1-3 2013|14







CONSOLIDATED FINANCIAL STATEMENTS Q1-3 2013|14



Consolidated income statement

€m (condensed)	Q1-3 2013 14	Q1-3 2012 13	Q3 2013 14	Q3 2012 13
Revenue	2,416.9	2,389.3	742.6	786.2
Operating profit before except. items	158.6	204.3	50.6	61.7
Exceptional items	0.0	(1.4)	0.0	(0.4)
Operating profit after exceptional items	158.6	202.9	50.6	61.4
Net financial items	(22.2)	(21.1)	(6.7)	(8.0)
Profit before tax	136.5	181.8	43.9	53.3
Income tax (expense)	(33.9)	(43.2)	(10.5)	(14.2)
Profit for the period	102.6	138.6	33.4	39.1
Earnings per share (€)	6.80	9.44	2.21	2.58



Consolidated balance sheet

€m (condensed)	30 November 2013	28 February 2013*
Non-current assets	1,131.4	1,097.9
Current assets	1,519.6	1,480.5
Total assets	2,651.0	2,578.4
Equity	1,238.6	1,211.9
Non-current liabilities	429.0	519.5
Current liabilities	983.4	847.0
Total equity and liabilities	2,651.0	2,578.4
Equity ratio	46.7%	47.0%
Net debt	458.6	483.7
Gearing	37.0%	39.9%
		* Drien ween dete wenne ediwated :

* Prior-year data were adjusted under IAS 8.



Consolidated cash flow statement

€m (condensed)	Q1-3 2013 14	Q1-3 2012 13
Operating cash flow before change in working capital	172.8	219.0
(Gains) on disposal of non-current assets	(1.2)	(0.8)
Change in working capital	15.4	(75.4)
Net cash from operating activities	187.1	142.7
Net cash (used in) investing activities	(96.8)	(90.4)
Net cash (used in) financing activities	(74.4)	(5.8)
Net increase in cash and cash equivalents	15.9	46.6

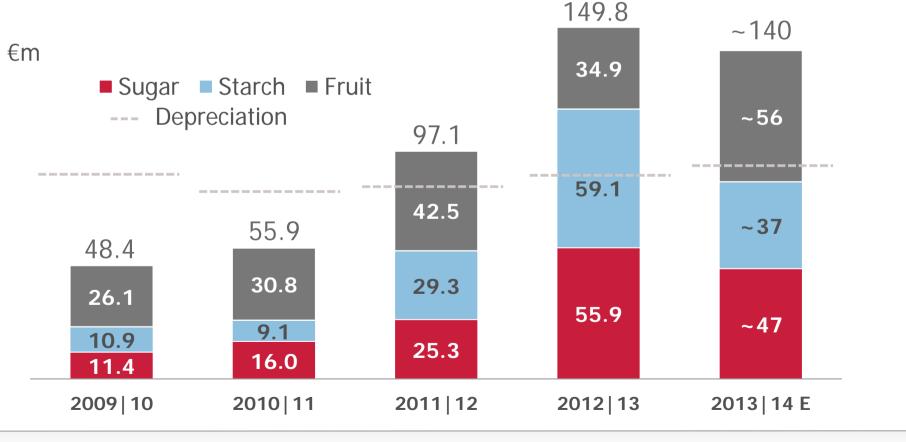
CAPEX evolution



Investment for sustainable growth

Q1-3 2013 | 14:

SUGAR: Construction of a 60,000 tonne sugar silo in Hungary; extension of the laboratory building in Tulln|A STARCH: Completion of the wheat starch plant; capacity expansion of waxy corn derivative production FRUIT: New fruit preparations plant in the US state of New York






Market environment Drivers for Q1-3 2013|14



SUGAR Segment	 Analysts' forecast for 2013 14 SMY: slight decrease of total production and slight increase of consumption; however, production surplus and still increasing world sugar stocks Volatile prices on the world market, on a lower level European Commission took again exceptional measures in SMY 2012 13 to increase the level of supply in the EU sugar market (consequently higher quota sugar stocks)
	• Estimated worldwide cereal production exceeds demand resulting in increasing stock levels, in
STARCH	particular for corn
Segment	• EU: Cereal production expected to increase; demand for corn should exceed production though
5	 Prices of wheat and corn at the commodities exchange in Paris lower than last year
	Fruit preparations:
	Market for fruit yoghurt stagnant in the EU
	 Outside the EU, market for fruit yoghurt is expanding by 3-5%
FRUIT	Preference for premium products in Asia and Latin America
Segment	
	Fruit juice concentrates:
	Western European consumption of beverages with high amount of fruit juice still declining
	Chinese apple concentrate exports on last year's level with negative market price impact



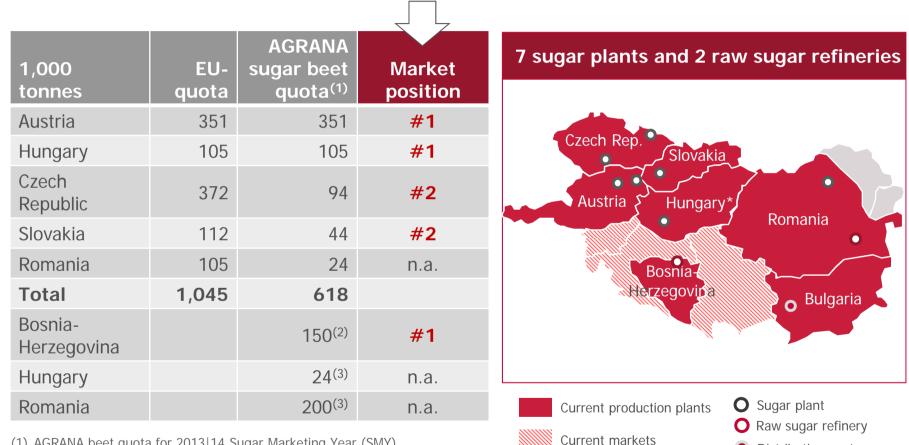
21 | Roadshows in Europe, 3 - 7 March 2014

AGRANA Sugar Benefit from the strong market position in CEE and SEE



Distribution centre

* Also with refining activities



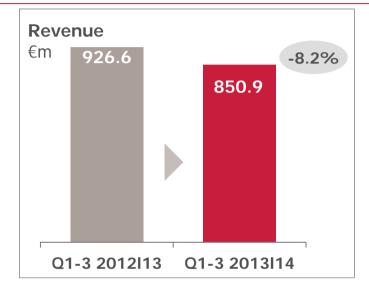
(1) AGRANA beet quota for 2013 14 Sugar Marketing Year (SMY)

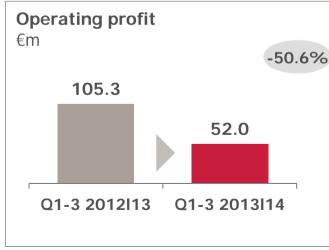
(2) Capacity for refined raw sugar (50:50 joint venture)

(3) Refined raw sugar production (2012|13)

SUGAR segment Highlights Q1-3 2013|14







Revenue below prior year

- Mainly due to lower sales volumes and prices (quota sugar) and lower export levels
- Revenue from by-products and other products remained constant
- Pressure on EU-price level through low world market quotation and higher stock levels

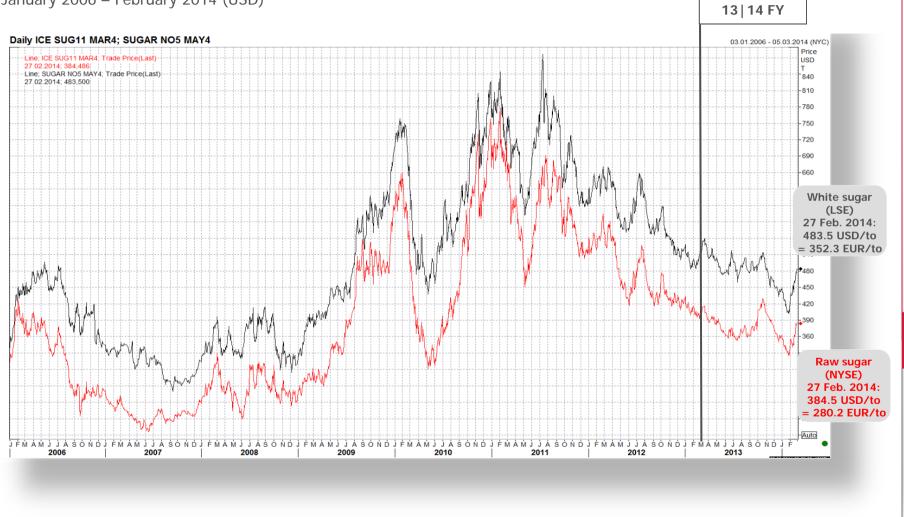
Operating profit dropped to € 52.0 million

- As guided, the operating profit before exceptional items was significantly below the prior-year figure
- Reasons for the profit slump: pricing pressure combined with lower sugar sales volumes; increased production costs during the campaign 2012|13



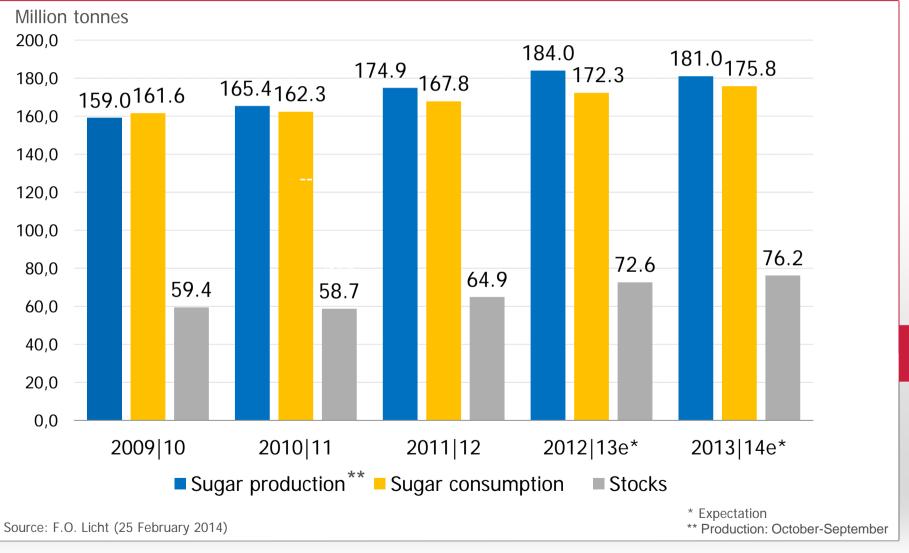
Quotation For raw sugar & white sugar

January 2006 – February 2014 (USD)





World sugar production & consumption



AGRANA Sugar



Current market regulation and end of quotas in Sept. 2017

The EU sugar market is currently a regulated one.

- Production quotas
 - which can be sold in every EU country
 - surpluses beyond quota production have to be exported or sold to the chemical industry
- Minimum beet prices
- Import regulations with defined duty free access (LDCs)
- Beside market regime substantial import duties which are laid down in WTO agreements (-> therefore practically no free import)
- The EU institutions (EU commission, parliament and EU council of agricultural ministers) have agreed on an unchanged extension until the end of 2016 | 17 SMY. Furthermore, the Hungarian isoglucose quota was raised by 30,000 tonnes as a result of Croatia's EU accession

Why AGRANA Sugar is well prepared



- Beside the strong market position
 - CEE area will continue to be a **sugar deficit region** (AGRANA is located in these main deficit areas)
 - Complexity in logistics & costs from Western Europe are somehow a protection of intra-EU imports
 - The company operates its own raw sugar refineries; safeguarding of existing market share in CEE
 - "3-legs-strategy" with <u>beet, refining and trading</u>; focus on balanced strategy between these three fields of activity
 - AGRANA has established long-term relationships with key sugar producers in the LDCs and ACPs (duty-free-imports)
 - The Group will continue to cut sugar segment's costs and enhance its logistic processes (targeted investments) to further improve competitiveness
 - Uncertain market development requires continuous flexibility which AGRANA has often proved in the past

New sugar refinery plants in Romania In Urziceni and Liesti



- AGRANA Zucker GmbH has reached agreement with the Romanian sugar producer Lemarco S.A. to acquire the latter's plants in Urziceni and Liesti
- to increase its sugar beet production but also its sugar refining activities and, therefore, to consolidate its presence in the South-East European market
- The agreement is subject to the approval of the competent anti-trust authority in Romania
- The Urziceni site is located around 60km north-east of Bucharest and, being at a major road and rail network intersection, is well connected to the port of Constanta on the Black Sea, which is important for the supply of commodities
- With a volume of more than 500,000 tonnes of sugar, the Romanian sugar market is supplied to an extent of only 20% with sugar from sugar beet; the remaining 80% is with sugar made from the refining of raw sugar and from imported white sugar
- AGRANA is already present in the Romanian market through two sugar refineries in Buzau (refining) and Roman (combined: beet and refining)

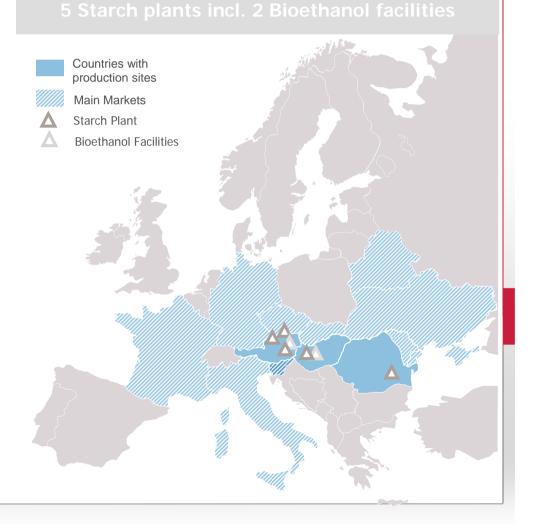


STARCH -



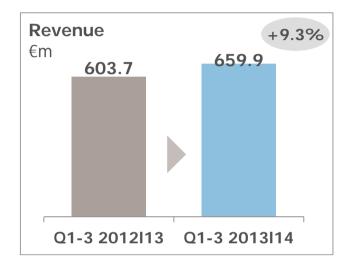
STARCH segment – market position

- Austrian production sites:
 - potato starch factory in Gmünd
 - corn starch plant in Aschach
 - wheat starch plant in Pischelsdorf
- Operational management and coordination of international holdings in Hungary and Romania
- The **bioethanol** business also forms part of the Starch segment
- Focus on highly refined speciality products
- Innovative, customer-driven products supported by application advice
- Leading position in organic and in GMOfree starches for the food industry



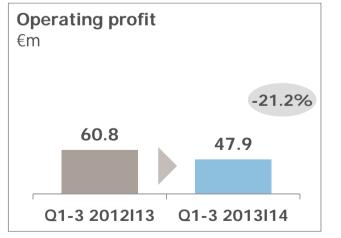
STARCH segment Highlights Q1-3 2013|14





Revenue increase to € 659.9 million

- Increase was driven by higher volumes for main and by-products
- Sales prices for core products were slightly higher than in the prior year's first three quarters



Operating profit decreased to € 47.9 million

- Lower earnings contributions especially from the Hungarian subsidiary HUNGRANA
- Due to market environment sales prices are under pressure
- The new wheat starch facility in Pischelsdorf, Austria, led to (expected) start-up losses

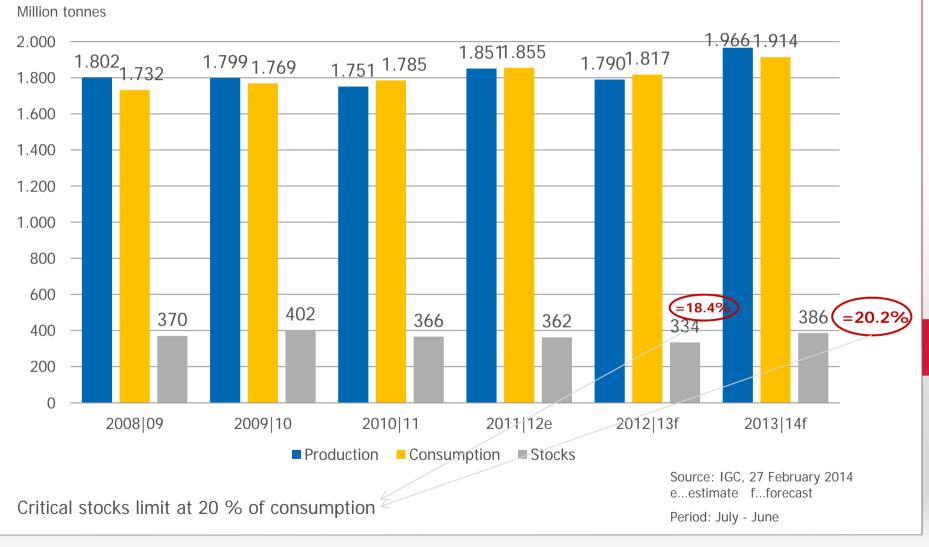
Price development of cereals Wheat & corn (Paris)







World cereal production & consumption



Start of wheat starch facility in FY 2013

- Quick reminder regarding facts & figures
- Investment: approx. € 70 m (total investment at Pischelsdorf site: > € 200 m)
- Start-up of the plant was satisfactory
- Current start-up costs of approximately € 4 m
- Raw material processed: approx. 250,000 tonnes of wheat p.a. (total of 750,000 tonnes processed at Pischelsdorf site)
- Manufacture of the following products:
 - Wheat starch
 - Wheat gluten
 - Wheat bran
 - Raw material substitutes ("B+C starch") for bioethanol
- Increase in staff, from 80 to 130
- Factory makes 100% use of the raw materials (including C0₂-liquefaction by Air Liquide)





34 | Roadshows in Europe, 3 - 7 March 2014

AGRANA bioethanol activities



PISCHELSDORF (Austria)

Total investment € 125 million Theoretical capacity up to $240,000m^3$ (= 190,000 tonnes)

Production start

By-product

June 2008 Raw material base wheat, corn and sugar beet thick juice

up to 190,000 tonnes of ActiProt (animal feed)





HUNGRANA (Hungary)

Theoretical capacity Conclusion of expansion programme Raw material base

Investment volume $\sim \notin 100 \text{ m} (50\% \text{ share held by AGRANA: } \sim \notin 50 \text{ m})$ for grind increase from 1,500 to 3,000 tonnes/day for isoglucose capacity increase due to quota increase for bioethanol expansion

up to 187,000 m³


July 2008 corn








FRUIT segment - business model



Fruit preparations

- Based on mostly frozen fruits
- Tailor-made customer products (several thousand recipes worldwide)
- Customers: dairy, bakery and ice cream industry
- Shelf life of the fruit preparation ~6 weeks -> necessity to produce regionally



Fruit juice concentrates

- Based on fresh fruits
- Production in the growing area of the fruits (water content and quality of the fruits don't allow far transports)
- Customers: bottling industry
- Shelf life of fruit juice concentrates ~2 years -> can be shipped around the world



FRUIT segment – market position

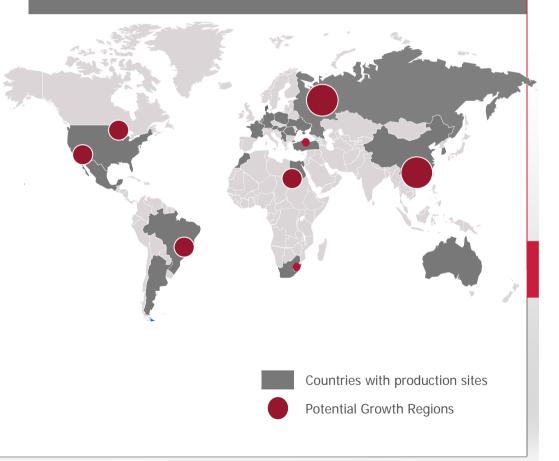
Fruit preparations

World Market Leader in Fruit preparations global market share > 30%While the market's sales volumes of fruit preparations in Europe are stagnating at a high absolute level, the Americas and the Asia-Pacific region are showing very good market growth rates

Fruit juice concentrates

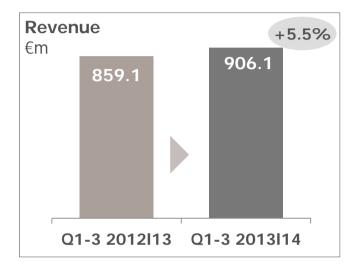
- Largest producer of fruit juice concentrates in Europe (AUSTRIA JUICE)
- Additional customer portfolio and new markets
- Optimisation measures taken in previous years show their positive effects

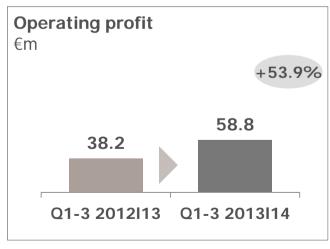
26 Fruit Preparation Plants & 14 Fruit Juice Concentrate Plants



FRUIT segment Highlights Q1-3 2013|14







Revenue rose to € 906.1 million

- Significant expansion of market shares in all regions, overall sales quantities of fruit prep grew by ~6%
- Slight volume growth even in the stagnating EU market
- Revenue growth in fruit juice concentrates primarily because of higher sales quantities of apple juice concentrate

Operating profit increased to € 58.8 million

- Key drivers for the profit growth were higher sales volumes in fruit preparations business
- In the fruit concentrate activities, operating profit was improved due to the contract situation from the prioryear campaign and the positive effects of the merger in 2012

Construction of a new US facility Fruit preparations



- Expanding market presence in North America by constructing a fruit preparation plant in **Lysander | NY** (Northeastern region of the US)
- Total investment amounts to around € 30 million
- US market offers **strong growth** thanks to a trend toward Greek yoghurt
- New facility will serve as a response to rising customer demand in Canada and the Northeastern Region of the US
- New production capacity of **45,000 tonnes** annually
- AGRANA currently operates three North American production sites in Botkins|Ohio, Centerville|Tennessee and Fort Worth|Texas and has its head office and New Product Development center in Brecksville|Ohio
- Opening in May 2014



OUTLOOK _



Segment outlook 2013 14 FY

SUGAR Segment	 Due to seasonal effects, AGRANA expects both revenue and profits in Q4 to be lower than in Q3 For the full year, AGRANA expects revenues to be slightly lower and operating profit to be considerably lower than in the record-breaking previous years
STARCH Segment	 AGRANA expects a slight increase in revenues due to output of new plant in Pischelsdorf A stable market demand for starch products meets a decline in sales prices Lower raw material prices for wheat and corn lead to some pressure on the sell-side AGRANA expects lower results for the current financial year compared to the previous years
FRUIT Segment	 AGRANA expects an increase in revenue and a significant growth of the operating profit for the financial year Fruit preparations: revenue and operating profit growth is expected to continue in Q4; profit growth stems from rising sales volumes and cost reductions Fruit juice concentrates: financial year revenue expected to be slightly higher than in the previous year with continuing satisfactory margins, although with an expected lower demand for apple juice concentrate in Q4



Outlook AGRANA Group 2013 14 FY



- For the 2013 14 financial year, AGRANA expects a **Group revenue on last year's level**, whereas higher sales volumes are expected to compensate decreasing prices.
- AGRANA expects that **operating profit** before exceptional items **will be lower** than in the exceptionally good last two financial years.
- Total investment in the 2013 | 14 financial year, at about € 140 million (vs. depreciation of about € 90 million).



Financial calendar for 2014 15

9 May 2014 Press conference on annual results for 2013 | 14

4 July 2014
Annual General Meeting for 2013|14
9 July 2014
Dividend payment and ex-dividend day
10 July 2014
Results for first quarter of 2014|15
9 October 2014
Results for first half of 2014|15



Disclaimer

This presentation is being provided to you solely for your information and may not be reproduced or further distributed to any other person or published, in whole or in part, for any purpose. This presentation comprises the written materials/slides for a presentation concerning AGRANA Beteiligungs-AG ("Company") and its business.

This presentation does not constitute or form part of any offer or invitation to sell or issue, or any solicitation of any offer to purchase or subscribe for, any shares in the Company, nor shall it or any part of it form the basis of, or be relied on in connection with, any contract or investment decision.

This presentation includes forward-looking statements, i.e. statements that are not historical facts, including statements about the Company's beliefs and expectations and the Company's targets for future performance are forward-looking statements. These statements are based on current plans, estimates and projections, and therefore investors should not place undue reliance on them. Forward-looking statements speak only as of the date they are made, and the Company undertakes no obligation to update publicly any of them in light of new information or future events.

Although care has been taken to ensure that the facts stated in the presentation are accurate, and that the opinions expressed are fair and reasonable, the contents of this presentation have not been verified by the Company no representation or warranty, express or implied, is given by or on behalf of the Company any of its respective directors, or any other person as to the accuracy or completeness of the information or opinions contained in this presentation. Neither the Company nor any of its respective members, organs, representatives or employees or any other person accepts any liability whatsoever for any loss howsoever arising from any use of this presentation or its contents or otherwise arising in connection therewith.