

## F R U I T STARCH S U G A R

The natural upgrade

AGRANA Beteiligungs-AG Austrian Conference – virtual | Baader Bank in coop. with Vienna Stock Exchange 29 February 2024

SCAN ME



## CONTENTS

- Introduction & Business overview
- 2 Strategy; AGRANA Management
- 3 Focus on ESG
- 4 Segment overview: Fruit, Starch and Sugar
- 5 War in Ukraine
- 6 Financials Q1-3 2023|24

#### 7 Outlook 2023|24

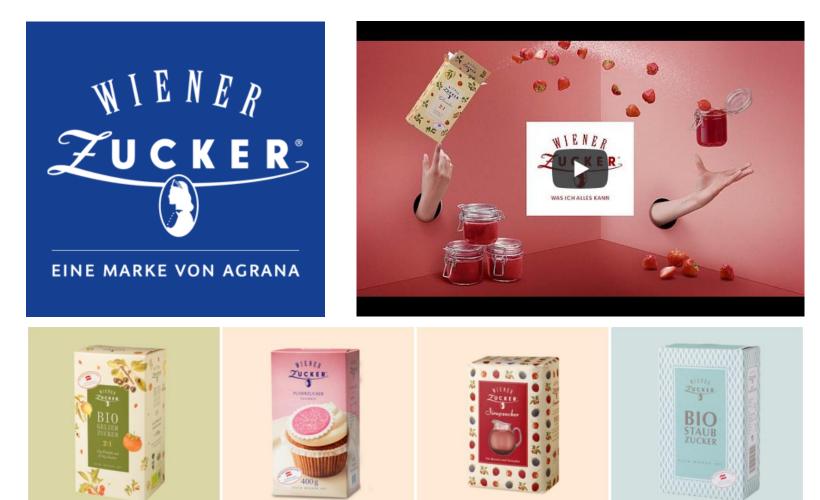
# INTRODUCTION & BUSINESS OVERVIEW

AGRANA GROUP





## EVERYONE KNOWS ,,WIENER ZUCKER"





#### STRATEGIC POSITIONING B2B

## WE ALL CONSUME AGRANA (PRODUCTS)

At the beginning there is always agriculture...







AGRANA refines agrarian raw materials...

AGRANA supplies the Big Names...









We all consume AGRANA every day without noticing it...





# AGRANA PRODUCTS IN DAILY LIFE

# <image>

- Fruit juice concentrates customers are fruit juice and beverage bottlers and fillers
- Fruit preparations are special customized products for
  - the dairy industry,
  - the baked products industry,
  - the ice-cream industry.

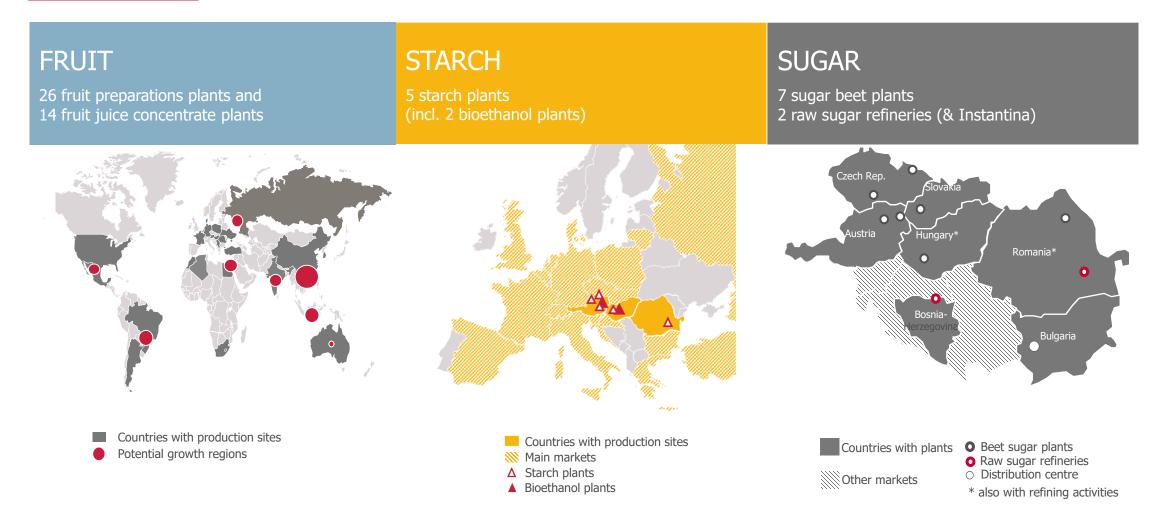
- AGRANA produces starch and special starch products
- Starch is a complex carbohydrate which is insoluble in water. Starch is used in food processing e.g. as thickener and for technical purposes e.g. in the paper manufacturing process
- Bioethanol is part of our starch business

Sugar is sold to

- consumers via the food trade and
- manufacturers: e.g. soft drinks industry, confectionery industry, fermentation industry, other food and beverage industries



## 55 PRODUCTION SITES WORLDWIDE SEGMENTATION BY SEGMENT

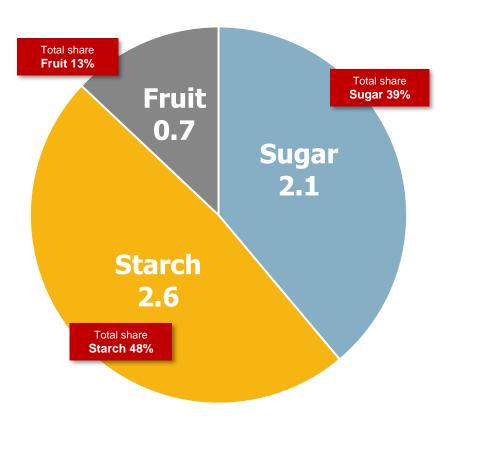




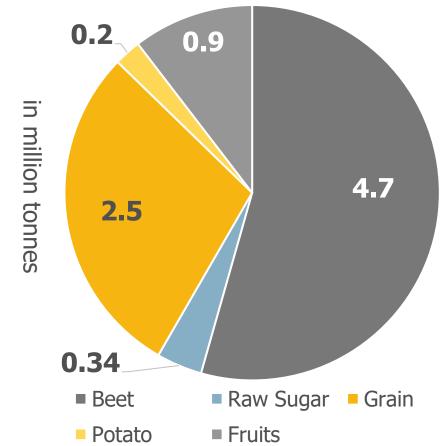
#### AGRANA GROUP

## VOLUMES PROCESSED AND SOLD (2022|23)

Sales: 5.4 million tonnes



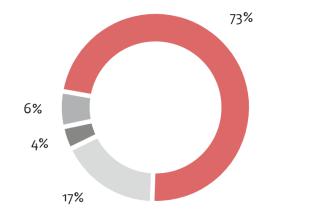
### Raw materials processed: 8.6 million tonnes

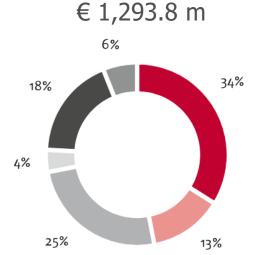




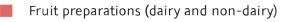
# REVENUE BY PRODUCT GROUP (2022|23)

## FRUIT € 1,481.9 m





STARCH



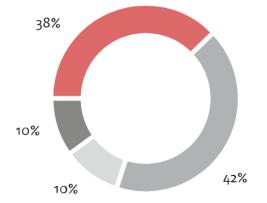
#### Fruit juice concentrates

- Other juice core products (value-added business, incl. compounds & flavours, NFC, fruit wine)
- Frozen fruit and fruit reselling

- Native and modified starches
- Saccharification products
- Alcohol and ethanol

- Other core products (dairy and instant products, long-life potato products, etc.)
- By-products (protein products, DDGS, gluten, etc.)
- Others (soy, dried beet pulp, etc.)





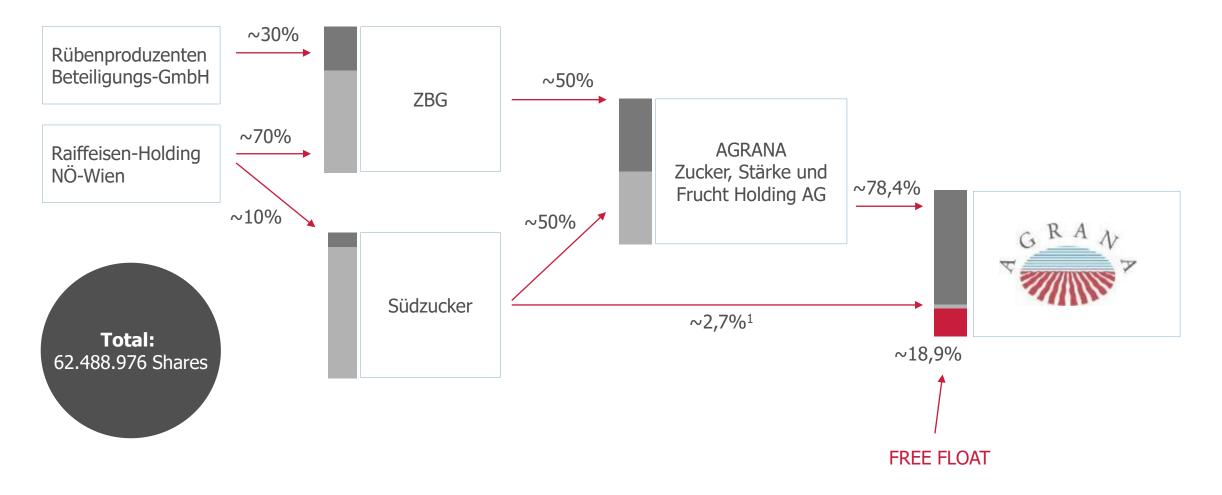
- Sugar: Resellers
- Sugar: Industrial customers
- By-products (molasses, beet pulp, carbolime, etc.)
- Others (products of INSTANTINA, seed, services, etc.)

	₹GR.		our HIS	TORY		EXPANSION of the comp presence in	pany's the area			EXPANS Of market position i through the acquisit the Indian fruit proc	n Asia tion of			of the Au organic distribut company Marroqu Organic	ion y iin
of AGRAN	50% ACQUISITIONof the third50% ACQUISITIONsegment, FrIn the Hungarian cornthe areas ofstarch und Isoglucose millpreparations		<b>DEVELOPM</b> of the third bu segment, Fruit the areas of fru preparations a juice concentra	and fruit in the Middle East and Africa with plants in Cairo Egypt and bhannesburg South			plant SAIKRUPA Fruit Processing Pvt. Ltd. OPENING of packaging stock and logistics hub in Kaposvár HU		EXPANSION of the company's presence of fruit preparations in Algeria by acquiring Elafruits SPA		International OPENING of the Betaine plant in Tulln Austria				
1988	> 1989 >	1990	1991 🔪 2	2003 🔪 2008	3 > 2010	0 - 2011 >	2012	2013 > 201	14	> 2015 > 2016	> 2017	7 > 2018 >	> 2019 >	2020 -	2023
PARTNEI -SHIP with Germany's Südzucker AG		`S	INITIAL PU OFFERING of AGRANA Be AG 1990-2008	(IPO) eteiligungs-	OPENING Of the bioethanol facility in Pischelsdorf Austria		MERGER of AGRANA Juice Holding GmbH and Ybbstaler Juice Austria GmbH and the launch of the new brand AUSTRIA		6 7 1 1 0 (	Research & in		position throu acquis	market		
		EXPANSION of the sugar and starch segments through acquisitions in Bosnia- Horzogovina, Bulgaria, Bomania, of the			JUICE EXPANSION ompany's presence in the area of fruit vith a fourth US-plant in Lysander USA		l t sh	Pischelsdorf Austria		fruit pro of	fruit processing of TAIYO Kagaku Co. Ltd.				



#### CURRENT STATUS

## SHAREHOLDER STRUCTURE



<sup>1</sup> directly held by Südzucker



# AGRANA DELIVERED A SUBSTANTIAL EBIT

- Amid a sustained volatile business environment, operating performance improved in almost all our major businesses
- Difficult business trend in Asia, which gave rise to an asset impairment charge of about € 16 million at the end of the financial third quarter
- Changes on the Management Board, adjusted responsibilities
- Outlook for the full year 2023 | 24: we still expect the Group's EBIT to be very significantly higher than for the 2022 | 23 financial year
  - This positive guidance reflects the robust operating performance in the first three quarters of the financial year.
  - From the fourth quarter of 2023|24 and in the subsequent months, we see an increasingly challenging business environment.

# AGRANA MANAGEMENT

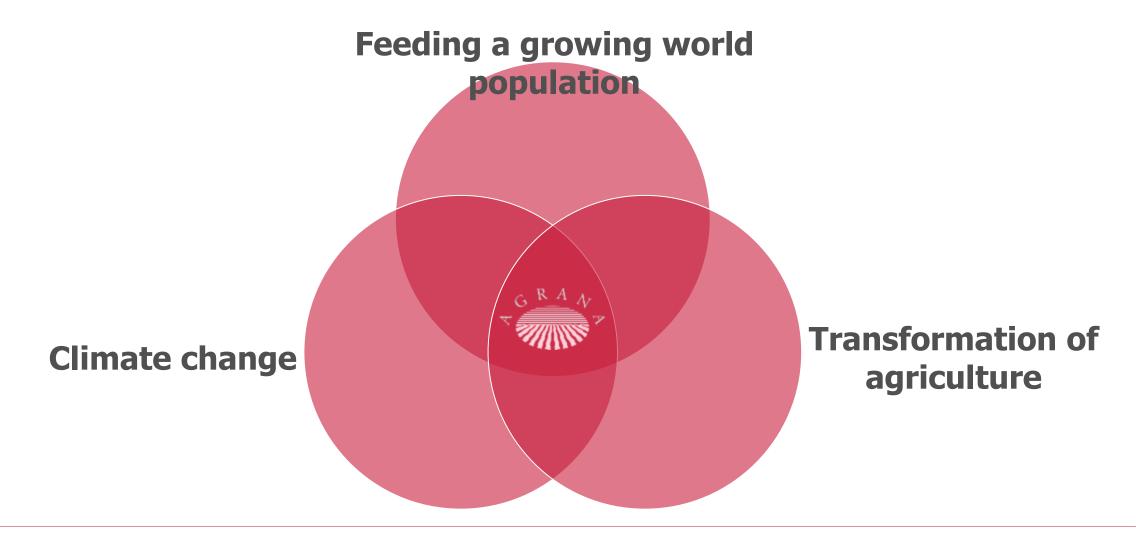
# STRATEGY

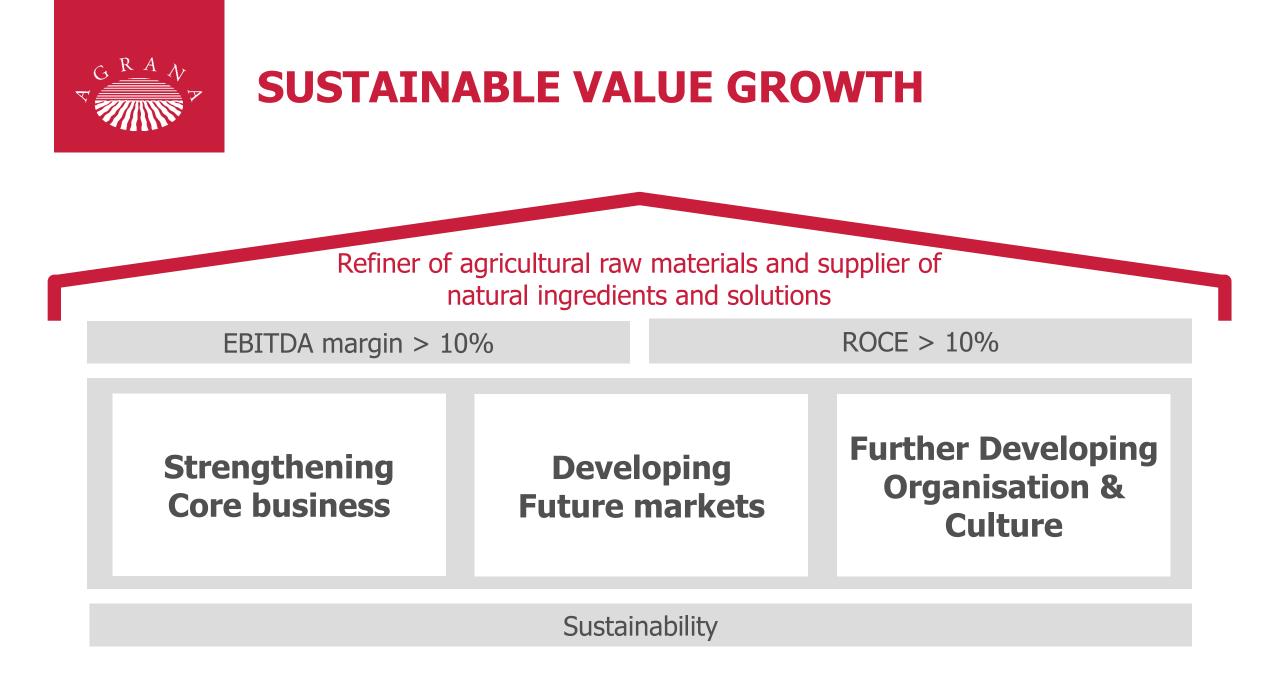
AGRANA GROUP





## AGRANA AT THE INTERSECTION OF THREE OF THE GREATEST CHALLENGES OF OUR TIME







## AD CORNERSTONE 1 STRENGTHENING CORE BUSINESS



#### **Fruit segment**

- More innovations, added-value solutions
- New sales channels and markets



#### Starch segment

- Expansion of specialties, optimisation of portfolio
- Innovation
- Strong implementation



#### Sugar segment

- Strengthening of brand and expansion of specialties
- Securing raw material supply

#### Increasing productivity and efficiency



AD CORNERSTONE 2

## DEVELOPING FUTURE MARKETS

Natural flavors	Plant-based proteins	<b>Biobased materials</b>
	<image/>	



## STRATEGIC GOALS 2030+

- From quantity to margin
- Increasing focus on growth markets
- Reducing dependence on volatile commodity markets

EBITDAmargin > **10%** 

ROCE > **10%** 





## CHANGES ON THE MANAGEMENT BOARD NEW BOARD RESPONSIBILITIES (SINCE 1 JANUARY 2024)



#### **CEO Stephan Büttner**

- Finance
- Compliance
- Corporate Secretariat (line authority)
- Human Resources
- Investor Relations
- IT & Organisation
- Legal
- Mergers & Acquisitions
- Public Relations
- Purchasing
- Sales
- Strategy and Business policy
- Responsibility for the Fruit segment



#### **CTO Norbert Harringer**

- Production & Investment
- Quality Management
- Raw Materials
- Research and Development
- Sustainability
- Responsibility for the Starch segment
- Responsibility for the Sugar segment



CAO Thomas Kölbl\*

Internal Audit

\*Will be replaced by Stephan Meeder from 1 March 2024.



## AGRANA FOCUS ON ESG AGRANA STRATEGY

AGRANA Sustainability: www.agrana.com/en/sustainability



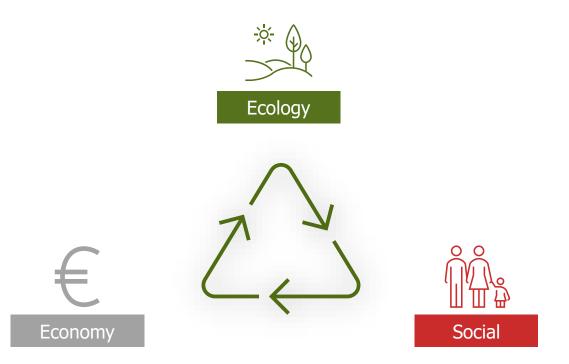
SCAN ME



## AGRANA'S UNDERSTANDING OF SUSTAINABILITY

## AT AGRANA, WE ...

- utilise almost 100% of the raw materials employed and use low-emission technologies to minimise impacts on the environment
- respect all our stakeholders and the communities where we operate
- engage in long-term partnerships





## AGRANA'S CORE SUBJECTS ALONG THE VALUE CHAIN

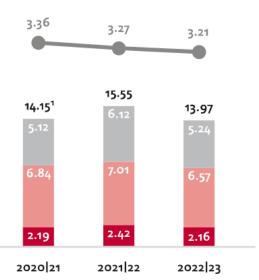




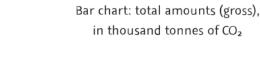
## ECO-EFFICIENCY OF OUR PRODUCTION ENERGY USE, EMISSIONS & ENERGY MIX

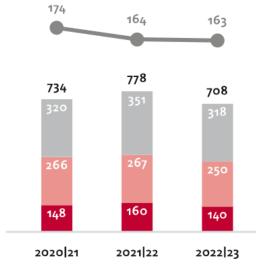
#### Energy consumption (Scope 1+2) of the AGRANA Group

Bar chart: total amounts (gross), in million gigajoules (GJ)



- Specific energy consumption in GJ per tonne of product output
- Sugar segment Starch segment Fruit segment





Emissions (Scope 1+2)

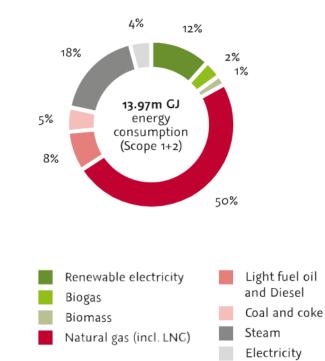
of the AGRANA Group

Specific emissions in kg of CO₂ per tonne of product output

Sugar segment Starch segment

#### Fruit segment

**Energy mix** of the AGRANA Group in 2022|23





#### SUSTAINABLE VALUE GROWTH



## CLEAR PLANS FOR IMPLEMENTING THE CLIMATE STRATEGY

#### Scope 1+2 emissions

- Ongoing energy efficiency measures, comprehensive green energy package
- From 2025 on, use of low-protein raw material residues for energy instead of natural gas
- Investments: by 2030 approx. € 180 million
   by 2040 a total of about € 470 million

## **Scope 3 emissions**

- Ensuring freedom from deforestation for imported raw materials and commodities
- Promotion of the use of lower-emission fertilisers in contract farming
- Promotion of the implementation of regenerative, low-emission agricultural practices

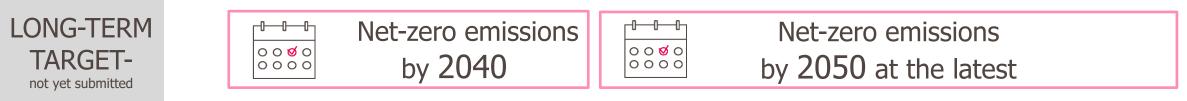


AGRANA CLIMATE STRATEGY





NEAR-	SCOPE 1 SCOPE 2	SCOPE 3					
TERM 2030	<b>2030</b> (from 2019 20 base year)						
	<b>50%</b> abs. reduction of GHG emissions	<b>approx. 34%</b> abs. reduction (incl. future FLAG Guidance)					
	Science based ta	rgets validated in September 2023					





## SCOPE 1+2 FOCUS AREAS @AGRANA



#### Long-term commitment by 2040 (not SBTi validated)

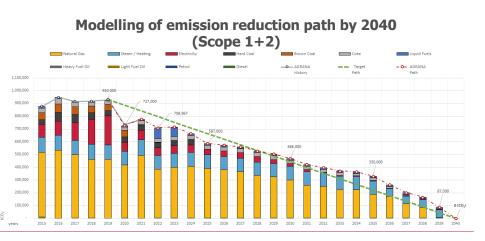
• Switch to 100% renewable energy (scope 1+2) and net-zero emissions

#### Near-term target by 2030 | 31 (SBTi validated) on track

- 50 % of emissions from 2019|20 base year of 928.000 t CO<sub>2</sub> through the following measures:
  - Energy efficiency measures in all divisions
  - Fade-out of coal use at the last coal-powered sugar production site in Opava|CZ by 2025|26
  - Electrification of processes and switch to green electricity
  - Energetic use of low-protein residuals in line with regulatory provisions

Photovoltaic installation | Austria Juice Kröllendorf







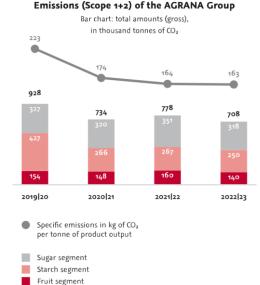
# AGRANA CLIMATE STRATEGY



• September 2023: Verification of science-based climate targets (SBTs) by 2030 compared to 2019|20.

- 50% emission reduction (scope 1+2)
- 30% emission reduction (scope 3); approx. 34% incl. FLAG
- Further ambition: net-zero emissions scope 1+2 by 2040, scope 3 by 2050 at the latest.
- Top 5 emission reduction projects by 2030

Segment	Site	Description	$\sim$ t CO <sub>2</sub> reduction	Energy saving (in MWh)	Investment (in € million)	Implementation
Sugar	Opava	Switching from hard coal to natural gas (or, in the longer term, potentially biogas)	25,400	25,470	4.7	2025
Starch	Gmünd	Biomass Boilers Part 1	23,000	114,000	25	2028
Starch	Pischelsdorf	Wheat bran incineration	18,000	129,100	5	2030
Starch	Pischelsdorf	Thin stillage evaporation	16,000	114,000	20	2026
Starch	Aschach	Heat recovery	23,000	115,000	24	2026



- Investments for scope 1+2 by 2030: € 203 million for the AGRANA Group (of which € 93,5 million in AT); by 2040, based on project modelling, AGRANA Group would have to invest at least € 506 million (of which € 202 million in AT) in order to achieve the target.
- Concrete scope 3 measures under development, based on AGRANA's specific emission factors for processed raw materials
  - Hotspots Scope 3: ensuring deforestation free supply chains for imported raw materials & traded goods, use of lower-emission fertilizers, support of the implementation of regenerative agricultural practices (i.e. CO<sub>2</sub> sequestration and biodiversity promotion)

23,000 t additional consumption of HEL for potential natural gas substitution and securing energy supply in AT. Natural gas substitution and securing energy supply in AT compensated by lower raw material processing volumes



#### ESG OUTLOOK

## MAJOR EMISSION REDUCTION PROJECTS PER DIVISION 2023 TO 2030|31

- In total, > 400 emission reduction projects were modelled until 2040 to achieve net-zero scope 1+2 emissions.
- Concrete projects, which have already been included in the medium-term planning up to 2027 and beyond up to 2030, are presented per division:

Year	Division Fruit	Division Juice	Division Starch	Division Sugar
2024	Botkins - Reduction of waste water lagoon Invest 720 t€, saving 170 to CO <sub>2</sub>	Vasarosnameny – Dryer adaptation Invest 40 t€, Savings 80 to $CO_2$	Gmünd – Flash steam utilization Invest 80 t€, Savings 270 to $CO_2$	Kaposvar – evaporator station Invest 9.1 m€, saving 3,000 to $CO_2$
2025	Serpukhov – Heat recovery chillers Invest 400 t€, saving 720 to $CO_2$	Ersekhalma - Boiler adaptation Invest 200 t€, saving 550 to $CO_2$	Gmünd – Optimization of residual fruit water evaporator Invest 550 t€, saving 1,000 to $CO_2$	Opava - Conversion of hard coal to natural gas Invest 4.6 m€, saving 25,000 to $CO_2$
2026	Fortworth - Water preheating Invest 180 t€, saving 80 to $CO_2$	Chelm - Evaporator Invest 1.5 m€, saving 800 to $CO_2$	Aschach – Heat Recovery Invest 24 m€, saving 23,000 to $CO_2$	Tulln – MVR MEZ Invest 6.0 m€, saving 15,000 to $CO_2$
2027	Gleisdorf - Process optimisation Invest 1.9 m€	Lipnik - Evaporator Invest 2.2 m€, saving 1,400 to CO <sub>2</sub>	Gmünd - Preheating potato residue fruit water protein Invest 1.0 m€, saving 2,000 to $CO_2$	Tulln - Biomass Invest 4.0 m€, saving 4,000 to $CO_2$
2028	Gleisdorf - Heat recovery Invest 1.0 m€	Gora - Evaporator Invest 1.8 m€, saving 1,000 to CO <sub>2</sub>	Gmünd - Biomass Boiler Part I Invest 25 m€, saving 23,000 to $CO_2$	Kaposvar - new extraction tower Invest 2.7 m€, saving 3,600 to $CO_2$
2029	Gleisdorf – biomass boiler Invest 3.5 m€, saving 6,200 to CO <sub>2</sub>	Bialobrzegi - Evaporator Invest 1.5 m€, saving 2,400 to CO $_2$	Pischelsdorf - Optimisation of biogas combustion Invest 300 t€, saving 340 to $CO_2$	Tulln – Idea contest EVZ Saving 27,600 to CO <sub>2</sub>
2030	Larache - Green electricity saving 1,600 to $\mathrm{CO_2}$	Kröllendorf - Evaporator Invest 1.8 m€, saving 3,000 to CO <sub>2</sub>	Pischelsdorf - Wheat bran incineration Invest 5m€, saving 18,000 to $CO_2$	Kaposvar - Lime Kiln Invest 2.6 m€, saving 6,000 to CO <sub>2</sub>



AGRANA GROUP

# **SEGMENT OVERVIEW**



## segment FRUIT





## FRUIT SEGMENT BUSINESS MODEL

#### FRUIT PREPARATIONS

- Based on mostly frozen fruits
- Tailor-made customer products (several thousand recipes worldwide)
- Customers: dairy, bakery and ice cream industry
- Shelf life of the fruit preparation ~6 weeks -> necessity to produce regionally

#### FRUIT JUICE CONCENTRATES

- Based on fresh fruits
- Production in the growing area of the fruits (water content and quality of the fruits don't allow far transports)
- Customers: bottling industry
- Shelf life of fruit juice concentrates ~2 years -> can be shipped around the world





## FRUIT PREPARATION – WHAT IS IT ABOUT?



FRUIT SEGMENT

... most important ingredient of fruit preparations

- Frozen (IQF or block)
- Aseptic
- Purees
- Concentrates



... sweetens and supports taste and durability

- Crystal sugar
- Liquid sugar (syrup)
- Other sweeteners
- Thickeners create a good mouth-feel and prevent emulsions
  - Pectins
  - Starch
  - Guar, Xanthan, ...



optional flavors and colours for an even fruitier taste and an intense colour



## FRUIT SEGMENT MARKET POSITION

#### FRUIT PREPARATIONS

- World Market Leader in Fruit preparations global market share > 35%
- The emerging markets are overall showing good market growth rates, while the market's sales volumes of fruit preparations in Europe and the US are stagnating at a high absolute level

#### FRUIT JUICE CONCENTRATES

- Largest producer of fruit juice concentrates in Europe (AUSTRIA JUICE)
- In general, optimisation measures taken in previous years show their positive effects
- Customer portfolio extended and new markets

### 26 FRUIT PREPARATION PLANTS & 14 FRUIT JUICE CONCENTRATE PLANTS







## Q1-3 2023|24 MARKET ENVIRONMENT - HIGHLIGHTS

#### **Fruit segment**

- <u>Fruit preparations</u>: business is back on track since the beginning of the financial year; stress factor here is the continuing **difficult business trend in Asia**
- Fruit juice concentrate: situation in the fruit juice concentrate business remains very satisfactory; improved contribution margins of apple juice concentrates made from the 2022 crop



#### Q1-3 2023|24


## RAW MATERIALS AND PRODUCTION - HIGHLIGHTS

#### **Fruit segment**

- For strawberries, main fruit in the fruit preparations business, global demand volume was fully contracted in the Mediterranean growing regions; average purchase prices were moderately below the previous year's level (sufficient availability of raw materials)
- Juice concentrates: for the main crop apple, availability of raw materials in the 2023 campaign was above the previous year's level, but slightly below an average campaign



## segment STARCH



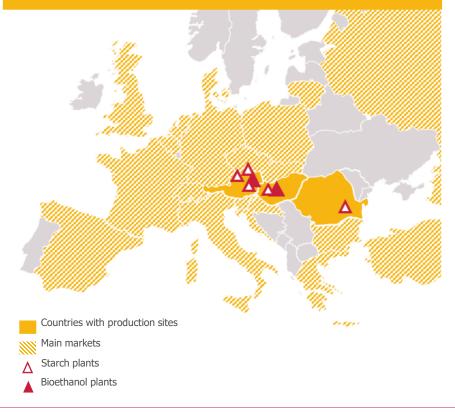


# STARCH SEGMENT MARKET POSITION

- Austrian production sites:
  - Potato starch factory in Gmünd
  - Corn starch plant in Aschach
  - Wheat starch & bioethanol plant in Pischelsdorf
- Operational management and coordination of international holdings in Hungary and Romania
- The bioethanol business also forms part of the Starch segment
- Focus on highly refined speciality products
- Innovative, customer-driven products supported by application advice
- Leading position in organic and in GMOfree starches for the food industry

#### STARCH

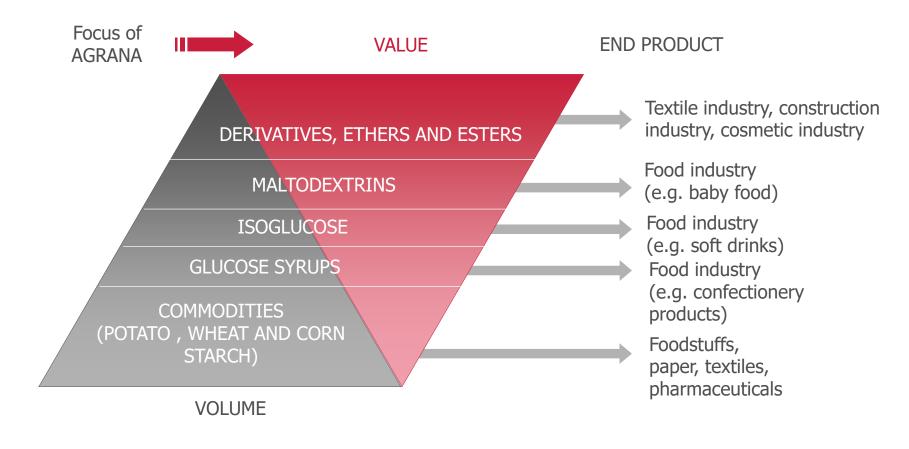
5 starch plants (incl. 2 bioethanol plants)





#### STARCH SEGMENT

# SPECIALISATION STRATEGY



### FOOD

- Growth in products from special raw materials (market leadership)
- Growth in starch derivatives
   for fruit preparations
- Growth in "high care"starches

#### NON-FOOD

- Growth in (special applications for) paper, textile & cardboard industry
- Innovation and market leadership in
  - Special applications for construction industry
  - Adhesive (sack adhesive)
- Growth in cosmetics industry



#### STARCH SEGMENT

# AGRANA BIOETHANOL ACTIVITIES

### PISCHELSDORF (Austria)

- Total investment: € 125 million
- Capacity: up to 240,000 m<sup>3</sup> (= 190,000 tonnes)
- Production start: June 2008
- Raw material base: wheat, corn and sugar beet thick juice\*
- Raw material base: wheat, corn, B+C starch slurry

### HUNGRANA (Hungary)

- Investment volume: ~ € 100 m (50% share held by AGRANA: ~ € 50 m)
  - for grind increase from 1,500 to 3,000 tonnes/day
  - for isoglucose capacity increase due to quota increase
  - for bioethanol expansion
- Capacity: up to 187,000 m<sup>3</sup>
- Conclusion of expansion programme: July 2008
- Raw material base: corn





# STARCH SEGMENT

#### AVAILABLE IN AUSTRIA SINCE THE END OF MARCH 2023

- AGRANA has been producing enough bioethanol for a 10% blend (E10) in Austria since 2008
- Before E10 introduction, 40% of production used for E5 blending; 60% exported, resulting in a loss of nearly 200,000 t GHG savings for Austria

### Austria 16th EU country with E10



### **BIO-ETHANOL REDUCES PROTEIN GAP**

- Bioethanol is produced exclusively from the starch content of feed grains; the valuable protein content remains in "concentrated" form in the feed cycle and replaces soy imports
- thus the market demand for conc. protein due to dietary habits is eliminated
- approx. 200,000 tons of non-GMO protein feed ActiProt® significantly reduces EU protein feed imports



# Q1-3 2023|24 MARKET ENVIRONMENT - HIGHLIGHTS

### **Starch segment**

- Overall margin for starch products was successfully held stable thus far, despite the economy-driven challenges
- However, due to the significant fall in Platts prices, the performance in the ethanol operations was much weaker than in the same period of the year before, when ethanol earnings were above average



# 1 JANUARY 2008 – 26 FEBRUARY 2024 (EUR) ETHANOL AND PETROL PRICES

€ ----- Average daily ethanol price in EUR/m<sup>3</sup> (Ethanol T2 FOB Rdam EUR/cm Platts) ----- Average daily petrol price in EUR/m<sup>3</sup> (PREM UNL-10ppm/FOB RDAM BARG Platts) 26 Feb 2024: Ethanol: 641.0 EUR/m<sup>3</sup> Petrol: 575.8 EUR/m<sup>3</sup> 2008-01-01 

FY 2023|24



#### Q1-3 2023|24

# RAW MATERIALS AND PRODUCTION - HIGHLIGHTS

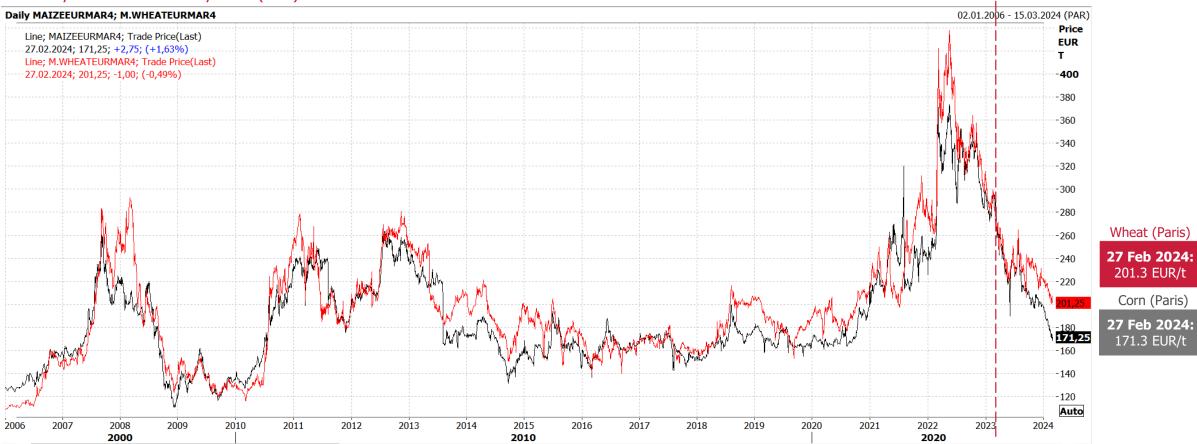
### **Starch segment**

- Raw material prices: **decreasing trend** on the spot markets
- A mainly utilisation-related, significantly poorer showing of the HUNGRANA Group led to an overall decline in Starch segment EBIT for the first three quarters of 2023|24



# WHEAT & CORN (EURONEXT, PARIS)

#### 1 January 2006 – 27 February 2024 (EUR)



FY 2023|24



# segment SUGAR



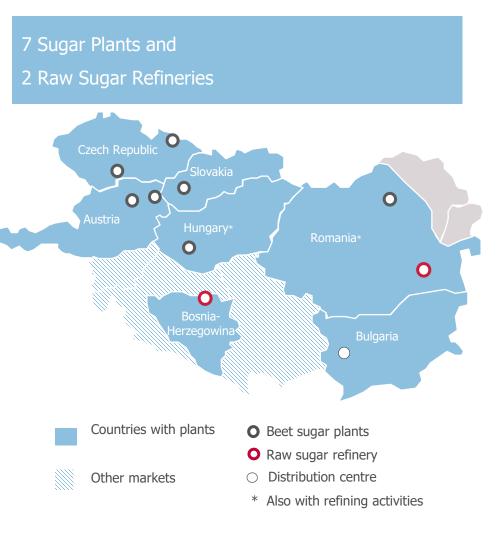


# BENEFIT FROM THE STRONG MARKET POSITION IN CEE AND SEE AGRANA SUGAR SINCE THE END OF QUOTAS

#1

- CEE area will continue to be a "sugar deficit region" (AGRANA is located in these main deficit areas)
  - Complexity in logistics and costs from Western Europe are somehow a protection of intra-EU imports
  - Defend and extend existing market share in CEE
  - AGRANA has established long-term relationships with key sugar producers in the LDCs and ACPs (duty-free-imports)
  - MARKET Uncertain market development requires POSITION continuous flexibility Austria #1 High volatility #1 Hungary Czech Republic #2 Slovakia #1 #1 Romania Bosnia and Herzegovina #1

Bulgaria





# Q1-3 2023|24 MARKET ENVIRONMENT - HIGHLIGHTS

### Sugar segment

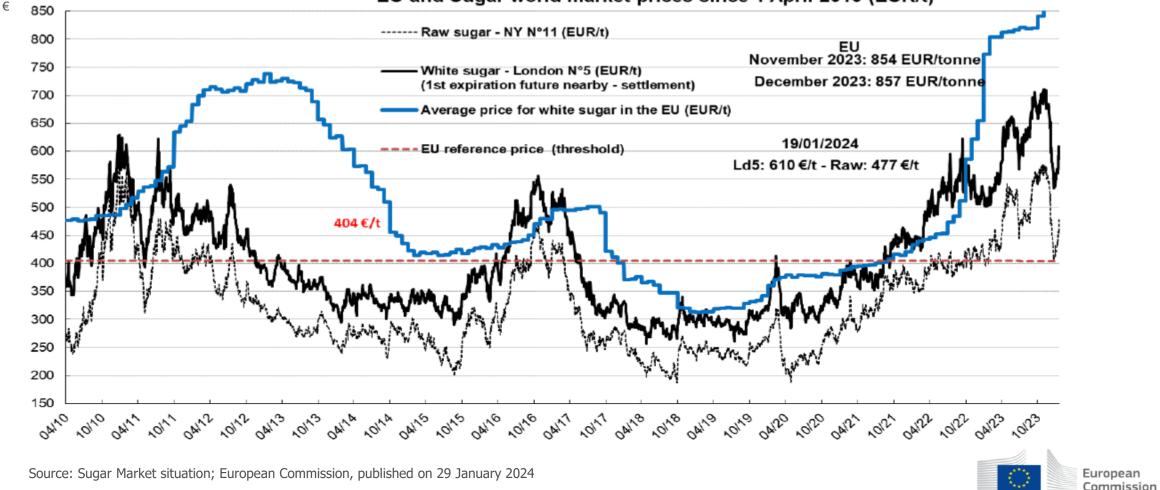
- Duty-free sugar imports from Ukraine will remain a challenge for AGRANA, at least in the short term
- Upward price trend continued to strengthen after the new customer contracts took effect at the start of the 2023|24 sugar marketing year (1 October 2023)



SUGAR PRICE REPORTING

# EU AND SUGAR WORLD MARKET PRICES

EU and Sugar world market prices since 1 April 2010 (EUR/t)





# RAW SUGAR & WHITE SUGAR

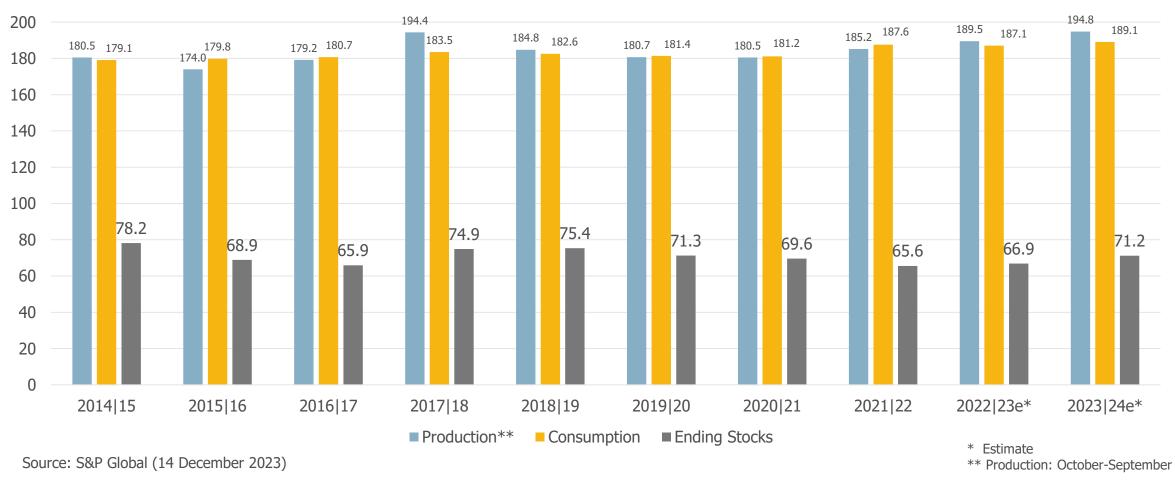




#### SUGAR SEGMENT

# WORLD SUGAR PRODUCTION & CONSUMPTION

Million tonnes





#### Q1-3 2023|24

# RAW MATERIALS AND PRODUCTION - HIGHLIGHTS

### Sugar segment

- Beet processing in the 2023 campaign has been good to date, with significantly better capacity utilisation and higher sugar production volumes expected
- Negotiations for beet production acreage in 2024 are still in progress; AGRANA is confident that further increase in planting area can be achieved



AGRANA GROUP

# WAR IN UKRAINE



# AGRANA GROUP

- AGRANA in Ukraine since 1997 / 778 employees\*
- Two sites in Vinnitsa (300 km SW of Kiev) for production of fruit preparations and fruit juice concentrates
- Agricultural production plant in Luka
- Product sales largely in Ukraine

### **Current situation**

- Current situation on site relatively calm; no hostilities in the vicinity of the plant
- Limited production to supply regional customers
- Power supply ensured by backup diesel generators
- Around 30 MA on army deployment



\*Average number of full-time equivalents employed during FY 2023|24



# AGRANA GROUP

- AGRANA's presence in Russia is exclusively in the Fruit segment
- Production of fruit preparations in Serpuchov, about 100 km south of Moscow
- 292 employees\*
- Sales of products in Russia and other CIS countries
- Task as supplier of essential staple foods and obligation as employer continues to be fulfilled -> therefore, no withdrawal planned at present
- AGRANA backs politically imposed sanctions against Russia
- In addition, **investment freeze** decided
- Monitoring of further developments and ongoing reassessment of involvement in Russia

\*Average number of full-time equivalents employed during FY 2023|24





#### WAR IN UKRAINE

# FINANCIAL EXPOSURE IN UKRAINE AND RUSSIA

€000		Revenue	% of Group	Total assets	% of Group	FTEs	% of Group
Ukraine	2022 23	24,650	0.7%	21,112	0.7%	778	8.9%
Russia	2022 23	73,957	2.0%	47,192	1.6%	292	3.3%
Ukraine & Russia	2022 23	98,607	2.7%	68,304	2.3%	1,070	12.3%
Ukraine	2021 22	40,463	1.4%	29,029	1.1%	801	9.2%
Russia	2021 22	60,040	2.1%	28,999	1.1%	289	3.3%
Ukraine & Russia	2021   22	100,503	3.5%	58,028	2.2%	1,090	12.5%
Ukraine	2020 21	34,972	1.4%	31,570	1.3%	809	9.1%
Russia	2020 21	52,585	2.1%	36,383	1.5%	285	3.2%
Ukraine & Russia	2020   21	87,557	3.4%	67,954	2.7%	1,094	12.4%



# FINANCIALS

AGRANA Key Figures: www.agrana.com/en/ir/key-figures-agranagroup/key-figures





# Q1-3 2023|24 OVERVIEW – KEY FIGURES

**Revenue: € 2,947.8 m** (+7.5%; Q1-3 2022|23: € 2,742.5 m)

### **EBITDA<sup>1</sup>: € 249.9 m** (+18.5%; Q1-3 2022|23: € 210.8 m)

**Operating profit<sup>2</sup>: € 164.8 m** (+35.5%; Q1-3 2022|23: € 121.6 m)


#### EBIT: € 149.4 m

(+197.6%; Q1-3 2022|23: € 50.2 m)



### Earnings per share: € 1.16

(>+1,000%; Q1-3 2022|23: loss per share of € 0.01)

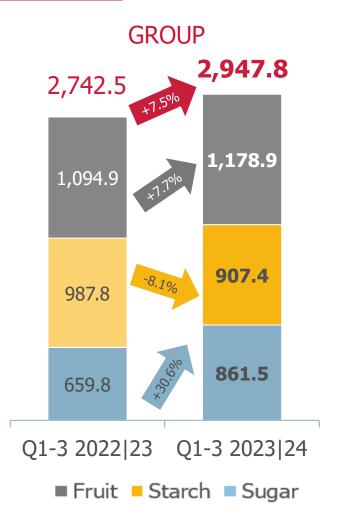


<sup>1</sup> EBITDA represents operating profit before exceptional items, results of equity-accounted JVs, and operating depreciation and amortisation. <sup>2</sup> Before exceptional items and results of equity-accounted JVs.



€m

# Q1-3 2023|24 VS PRIOR YEAR REVENUE BY SEGMENT



#### FRUIT

- Fruit preparations revenue rose for price reasons
- In the fruit juice concentrate activities, revenue remained stable, with lower delivery volumes offset by higher selling prices

### **STARCH**

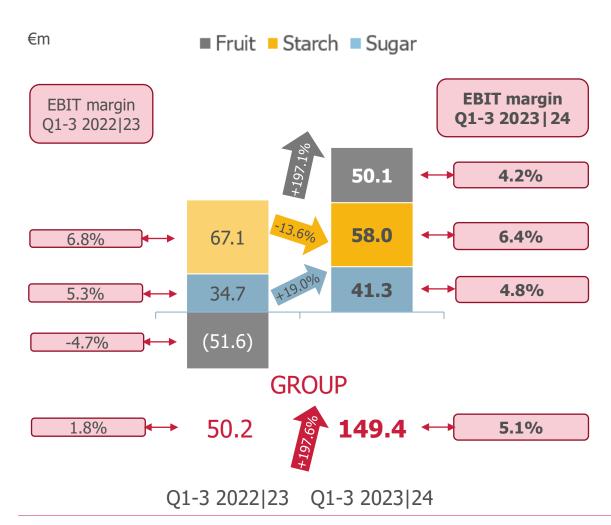
- Sales were moderately lower than in the same period of the previous year, in which the war in Ukraine led to massive price increases on the markets
- Selling prices for ethanol fell significantly, owing to a steep year-on-year drop of about 27% in Platts quotations

### SUGAR

 Growth, achieved despite lower sales volumes, was driven by a substantial rise in sugar selling prices



# Q1-3 2023|24 VS PRIOR YEAR EBIT BY SEGMENT



#### FRUIT

- As of 30 November 2023, within EBIT, a non-cash impairment loss of about € 16 million was recognised on assets in Asia
- In the prior-year comparative period, following an impairment test at 31 August 2022, impairment on assets and goodwill was recognised in exceptional items as part of EBIT, due primarily to increased cost of capital
- Operating performance yoy was better in the fruit preparations business as well as in the fruit juice concentrate business

#### **STARCH**

- A key reason was that AGRANA's share of the earnings result of the equity-accounted HUNGRANA group deteriorated very significantly
- It was primarily in the first half of 2023|24 that the low margins of the ethanol due to significantly lower Platts prices weighed on the Starch segment's operating profitability

#### SUGAR

 Improvement due to significantly increased margins despite a marked rise in beet prices



# CONSOLIDATED INCOME STATEMENT

€m (condensed)	Q1-3 2023   24	Q1-3 2022 23	Q3 2023   24	Q3 2022 23
Revenue	2,947.8	2,742.5	988.3	950.2
EBITDA <sup>1</sup>	249.9	210.8	86.2	69.6
Operating profit before except. items and results of equity-accounted JV	164.8	121.6	52.1	35.1
Share of results of equity-accounted JV	0.4	17.6	2.6	4.0
Exceptional items	(15.8)	(89.0)	(16.2)	0.0
EBIT	149.4	50.2	38.5	39.1
EBIT margin	5.1%	1.8%	3.9%	4.1%
Net financial items	(37.7)	(18.5)	(13.4)	(8.3)
Profit before tax	111.7	31.7	25.1	30.8
Income tax expense	(33.6)	(26.3)	(11.3)	(8.5)
Profit for the period	78.1	5.4	13.8	22.3
Attributable to shareholders of the parent	72.5	(0.7)	11.9	20.8
Earnings/(loss) per share	€ 1.16	(€ 0.01)	€ 0.19	€ 0.33

<sup>1</sup> EBITDA represents operating profit before exceptional items, results of equity-accounted joint ventures, and operating depreciation and amortisation.



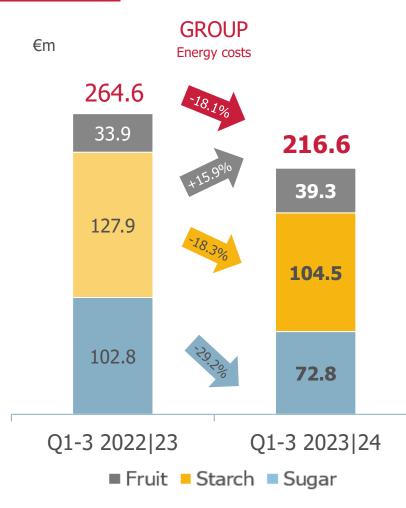
ASSET IMPAIRMENT

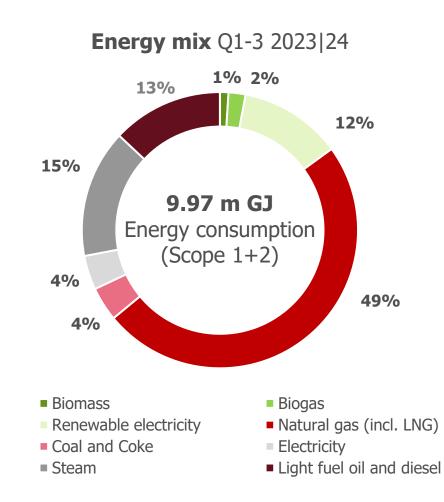
# FINANCIAL EXPOSURE IN ASIA

€ million	Revenue	% of Group	Non- current assets	% of Group	Equity	% of Group	EBIT	% of Group	FTEs	% of Group
ASIA 2022 23	107.3	2.9%	64.1	6.2%	9.8	0.8%	(4.8)	-5.5%	495	5.7%
ASIA 2021 22	115.7	4.0%	70.9	6.2%	21.8	1.7%	(0.2)	-0.6%	523	6.0%
China 2022 23	61.9	1.7%	52.5	5.1%					360	4.1%
Japan 2022 23	9.2	0.2%	5.0	0.5%					8	0.1%
S. Korea 2022 23	33.5	0.9%	6.5	0.6%					86	1.0%
India 2022 23	2.7	0.1%	0.1	0.0%					41	0.5%
ASIA 2022 23	107.3	2.9%	64.1	6.2%					495	5.7%



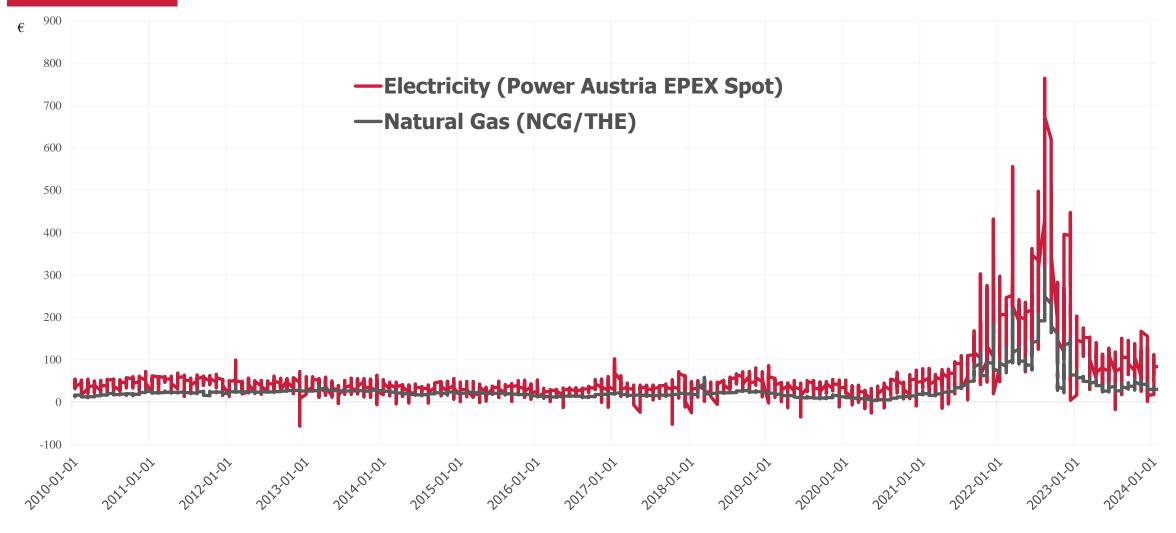
# ENERGY COSTS IN Q1-3 2023 24







# PRICE DEVELOPMENT (JANUARY 2010 – FEBRUARY 2024) ELECTRICITY AND NATURAL GAS





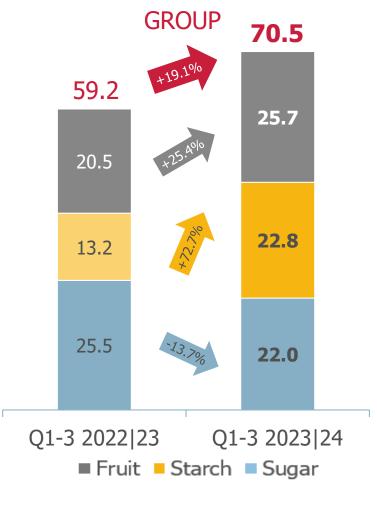
# NET FINANCIAL ITEMS | TAX RATE

Q1-3	Q1-3	
2023   24	2022 23	Change
(21.7)	(6.6)	-228.8%
(13.7)	(8.9)	-53.9%
(2.3)	(3.0)	+23.3%
(37.7)	(18.5)	-103.8%
Q1-3 2023   24	Q1-3 2022 23	Change
111.7	31.7	+252.4%
(33.6)	(26.3)	-27.8%
30.1%	83.0%	+52.9pp
	2023   24 (21.7) (13.7) (2.3) (2.3) (37.7) Q1-3 2023   24 111.7 (33.6)	2023 24       2022 23         (21.7)       (6.6)         (13.7)       (8.9)         (2.3)       (3.0)         (37.7)       (18.5)         Q1-3       Q1-3         2023 24       2022 23         111.7       31.7         (33.6)       (26.3)



€m

# MOST IMPORTANT PROJECTS IN THE GROUP



## Q1-3 2023|24

#### FRUIT

- Expansion of raw material storage in Jacona, Mexico
- Expansion of the food service area in Centerville, TN, USA
- New wastewater treatment plant in Ostrołęka, Poland

#### **STARCH**

- Measures to increase specialty corn processing in Aschach, Austria
- Expansion of the company wastewater treatment plants in Aschach and Gmünd, Austria
- Upgrading of cooling performance in Pischelsdorf, Austria

#### SUGAR

- Modernisation of the distributed control system in Leopoldsdorf, Austria
- Production process optimisation through replacement of the filter presses in Sered', Slovakia
- Optimisation of the evaporator station in Kaposvár, Hungary



# CONSOLIDATED CASHFLOW STATEMENT

Q1-3 2023 24	Q1-3 2022 23	Change
275.9	205.3	+34.4%
(137.1)	(239.9)	+42.9%
(34.0)	(18.6)	-82.8%
104.8	(53.2)	+297.0%
(64.5)	(51.0)	-26.5%
(67.3)	73.8	-191.2%
(27.0)	(30.4)	+11.2%
	2023 24 275.9 (137.1) (34.0) 104.8 (64.5) (67.3)	2023       24       2022       23         275.9       205.3         (137.1)       (239.9)         (34.0)       (18.6)         104.8       (53.2)         (64.5)       (51.0)         (67.3)       73.8



# CONSOLIDATED BALANCE SHEET

€m (condensed)	<b>30 Nov 2023</b>	28 Feb 2023	Change
Non-current assets	1,015.2	1,041.0	-2.5%
Current assets	2,024.9	1,962.1	+3.2%
Total assets	3,040.1	3,003.1	+1.2%
Equity	1,273.4	1,256.6	+1.3%
Non-current liabilities	569.7	658.3	-13.5%
Current liabilities	1,197.0	1,088.2	+10.0%
<b>Total equity and liabilities</b>	3,040.1	3,003.1	+1.2%
Equity ratio	41.9%	41.8%	+0.1pp
Net debt	717.8	684.9	+4.8%
Gearing	56.4%	54.5%	+1.9pp

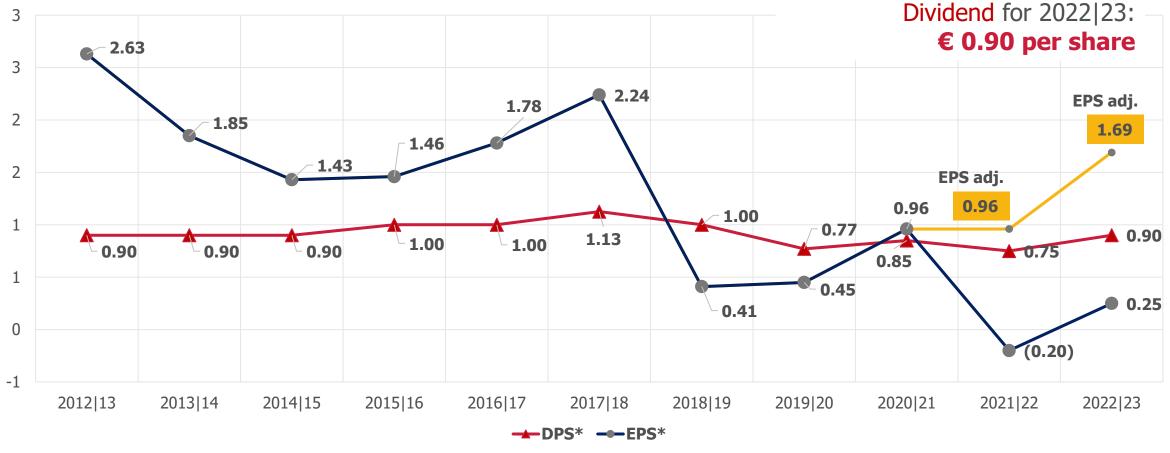


# FINANCING STRUCTURE

€m	30 Nov 2023	Due within 1 year	Due after more than 1 year	28 Feb 2023
Borrowings	812.3	338.5	473.8	820.6
Securities and cash (equivalents)	(94.5)			(135.7)
Net debt	717.8			684.9
Credit lines	1,160	456.3	703.7	1,152
Average effective interest rate	3.84%			2.78%



# **DIVIDEND AND EARNINGS PER SHARE**



**Dividend yield** (based on the closing share price at the last balance sheet date): **5.3%** 

\*EPS and DPS adjusted; after the four-for-one stock split performed in July 2018, all EPS and DPS values are based on the number of shares out-standing at 28 February 2023, which was 62,488,976.



# EVALUATE NOTICE PROVIDENT STATEMENT STATEMENTER STATEMENTE





AGRANA GROUP OUTLOOK FOR 2023 24



The positive EBIT guidance reflects the robust operating performance in the first three quarters of the financial year.
 From the fourth quarter of 2023 | 24 and in the subsequent months, AGRANA sees an increasingly challenging business environment.

#### Forecast uncertainty and assumptions

The war in Ukraine, which has been underway since the beginning of the 2022|23 financial year, broadly led to an increase in the already high volatility in the sales markets and fueled price hikes in procurement markets, notably for raw materials and energy. In addition, the fact that agricultural imports from Ukraine are granted duty-free access could cause further market disruption in the EU. For the full 2023|24 financial year and also for 2024|25, despite the current reduction in volatility it remains difficult to assess the economic and financial impact, the security of supply and the duration of this temporary exceptional situation.



#### AGRANA SEGMENTS

OUTLOOK FOR 2023 24



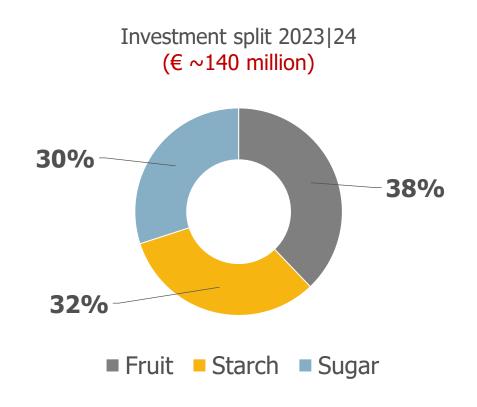
STARCHRevenue↓EBIT↓↓

SUGARRevenue↑↑EBIT→



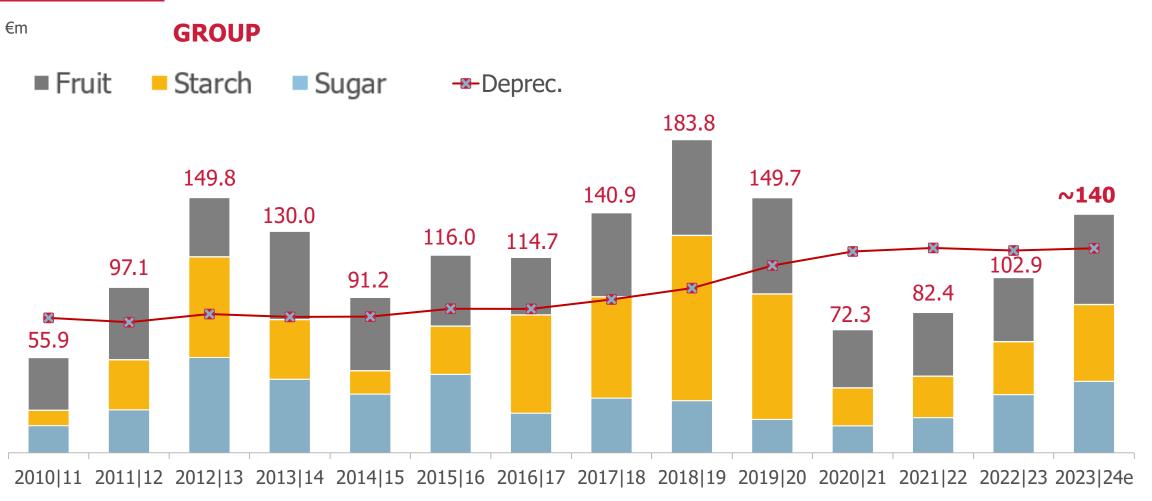
# OUTLOOK FOR 2023|24

- Total investment across the three business segments in the 2023|24 financial year, at approximately € 140 million
- Is to significantly exceed both the 2022|23 value and this year's budgeted depreciation of about € 120 million
- Approximately 14% of the capital expenditure will be for emission reduction measures in the Group's own production operations, under the AGRANA climate strategy





# INVESTMENT FOR SUSTAINABLE GROWTH





# 2023|24 AND 2024|25 FINANCIAL CALENDAR

14 May 2024 Results for full year 2023 | 24 (annual results press conference)

25 June 2024 Record date for participation in Annual General Meeting

5 July 2024 Annual General Meeting in respect of 2023|24

10 July 2024 Ex-dividend date

11 July 2024 Results for first quarter of 2024|25

11 July 2024 Record date for dividend 15 July 2024 Dividend payment date

10 October 2024 Results for first half of 2024|25

14 January 2025 Results for first three quarters of 2024|25







This presentation is being provided to you solely for your information and may not be reproduced or further distributed to any other person or published, in whole or in part, for any purpose. This presentation comprises the written materials/slides for a presentation concerning AGRANA Beteiligungs-AG ("Company") and its business.

This presentation does not constitute or form part of any offer or invitation to sell or issue, or any solicitation of any offer to purchase or subscribe for, any shares in the Company, nor shall it or any part of it form the basis of, or be relied on in connection with, any contract or investment decision.

This presentation includes forward-looking statements, i.e. statements that are not historical facts, including statements about the Company's beliefs and expectations and the Company's targets for future performance are forward-looking statements. These statements are based on current plans, estimates and projections, and therefore investors should not place undue reliance on them. Forward-looking statements speak only as of the date they are made, and the Company undertakes no obligation to update publicly any of them in light of new information or future events.

Although care has been taken to ensure that the facts stated in the presentation are accurate, and that the opinions expressed are fair and reasonable, the contents of this presentation have not been verified by the Company no representation or warranty, express or implied, is given by or on behalf of the Company any of its respective directors, or any other person as to the accuracy or completeness of the information or opinions contained in this presentation. Neither the Company nor any of its respective members, organs, representatives or employees or any other person accepts any liability whatsoever for any loss howsoever arising from any use of this presentation or its contents or otherwise arising in connection therewith.

Quantitative definitions of selected common modifying words used:

Modifier	Visualisation	Numerical rate of change
Steady	<b>&gt;</b>	0% up to +1%, or 0% to -1%
Slight(ly)	🛪 or 🔰	More than $+1\%$ and up to $+5\%$ , or more than $-1\%$ and up to $-5\%$
Moderate(ly)	↑ or	More than $+5\%$ and up to $+10\%$ , or more than $-5\%$ and up to $-10\%$
Significant(ly)	<b>↑↑</b> or <b>↓↓</b>	More than +10% and up to +50%, or more than -10% and up to -50%
Very significant(ly)	<b>↑</b> ↑↑ or <b>↓↓↓</b>	More than +50% or more than -50%



#### **Investor Relations**

Mr. Hannes Haider Phone: +43-1-211 37-12905 E-mail: investor.relations@agrana.com

#### **AGRANA Beteiligungs-AG**

Friedrich-Wilhelm-Raiffeisen-Platz 1 1020 Vienna, Austria

www.agrana.com/en

AGRANA Investor Relations: www.agrana.com/en/ir

